



Beulaville, NC At our Sale Facility 314 Willard Edwards Rd Beulaville, NC 28518

SCHEDULE OF EVENTS

Friday, September 20th

Noon Cattle available for viewing Refreshments will be available

Saturday, September 21st

8:00 a.m. Cattle available for viewing 11:30 a.m. Complementary BBQ lunch served 12:30 p.m. Sale starts (E.S.T.)

OFFERING 107 lots as 121 HEAD of REGISTERED CATTLE LIMOUSIN & LIM-FLEX

- 8 Herd Sire Prospects
- 82 Fall Bred Females
- 14 Spring Cow/ Calf Pairs
- 3 Embryo Packages

The Edwards Land and Cattle Family is excited and pleased to welcome you to our Annual Fall Production Sale. As usual the sale will be held down on the farm at our sale located at 314 Willard Edwards Road, Beulaville, North Carolina. We are extremely pleased to host you at our sale facility. We will be offering you some of the best quality genetics in the Limousin breed, along with very high-quality Lim-flex. At Edwards Land and Cattle, we are committed to producing the kind of genetics that will be useful and profitable in your operations.

As you are aware, we are a family operation that takes great prided in our cattle and would only like to provide you with quality Limousin, Angus and Lim-flex genetics that will work in any cattle operation. Our number one goal is to create a long-term relationship with our customers; therefore, we only provide you with our finest stock. All of our cattle sale under the standard guarantee of the North American Limousin Foundation. If you have any questions pertaining to any of the genetics or any other thing about our cattle, please feel free to give us a call. If you need financing or trucking arrangements, we will gladly assist you. If you are unable to attend, please feel free to call us or any of the sale management to assist you on sale day.

We will hold reception and cattle viewing at the sale barn on Friday night beginning around 5:30 PM. The Edwards Land and Cattle family will provide you with a down home southern barbecue on the day of the sale at 11:30 AM. The whole family looks forward to seeing you. If you need any help with directions or accommodations, please don't hesitate to give us a call. Dexter Edwards



Dexter and Nicholas Edwards 910.385.6192 • FAX: 910.298.6155 NicholasELC@hotmail.com Nicholas, cell: 910.290.1424 314 Willard Edwards Road, Beulaville, NC 28518

GUARANTEE

All cattle sell under the standard guarantee of the North American Limousin Foundation.

FINANCING

For financing options please contact Dexter Edwards at 910.385.6192, Nicholas Edwards at 910.290.1424 or Randy Ratliff at 615.330.2735.

TRUCKING

A trucking company will be on hand sale day to assist with any trucking that might be needed. Edwards Land & Cattle Co. will see to it that cattle will be delivered to several central locations to accommodate anyone that lives throughout the United States and Canada.

TERMS & CONDITIONS

Terms of the sale are cash unless satisfactory credit arrangements have been made prior to the sale. A representative will be on hand sale day if your wishes are to insure your purchases. Please note: The sale manager is only an agent for the seller and has no responsibility other than those involved in conducting the sale. All persons who attend the sale do so at their own risk. Neither the sale manager nor Edwards Land & Cattle Co. assume liability, legal or otherwise for, any accidents which may occur.

SIGHT UNSEEN PURCHASE AGREEMENT

If you are unable to attend the sale and want to speak with Dexter or Nicholas Edwards or Randy Ratliff then please don't hesitate to call. They will provide you with a complete satisfaction guarantee for the have purchased. If within two weeks from the date of the sale you are not satisfied with your purchased and how they were described to you then the Edwards family will gladly take the animal back.

DRIVING DIRECTIONS

From Raleigh-Durham International Airport (RDU) to Edwards Land and Cattle Sale Facility take interstate I 40 east towards Wilmington/Benson. Continue on 40 East until exit 373 (Magnolia/Kenansville) turn left on 903 towards Kenansville, stay on 903 until intersection of Hwy 24. Take Hwy 24 East towards Beulaville. Stay on hwy 24 through Beulaville; go approximately 6 miles to Willard Edwards Rd on the left. The Sale Facility will be located approximately 1.5 miles on the left.

From Albert Ellis Airport (OAJ) take left onto NC HWY 111 to Haw Branch Rd. Take Haw Branch Rd to Hwy 24 west. Willard Edwards Rd will be approximately 4 miles on the right. The Sale Facility will be located approximately 1.5 miles on the left.

From Wilmington International Airport (ILM) take I-40 West to Exit 385 (Wallace/Beulaville). Take right towards Beulaville on Hwy NC-41.Travel 18 miles to intersection of 41/24 take hwy 24 east approximately 6 miles to Willard Edwards Rd on the left. The Sale Facility will be located approximately 1.5 miles on the left.

PAYMENTS

All cattle must be paid for immediately following the conclusion of the sale. R & R Marketing Company will now be accepting credit cards the day of the sale.

SALE DAY PHONES

Dexter Edwards910.385.6192	Nicholas Edwards910.290.1424
Randy Ratliff615.330.2735	Mark Smith515.229.5227
Bill Helton256.962.0256	

AUCTIONEER ... Eddie Birks (#9202)

ACCOMMODATIONS

SALE ORDER & SUPPLEMENTAL INFORMAITON

Friday, September 20th the sale order and supplemental information will be posted at www.RRmktg.com for your convenience.

WATCH AND BID ONLINE

Cowbuyer.com - preregistration and preapproval required. Contact Aaron Ray Tompkins, 336.363.4639.



SALE CONSULTANT



Bill Helton 256.962.0256

SALE MANAGEMENT



Randall O. Ratliff, 615.330.2735 Randy@RRMktg.com • www.RRMktg.com PO Box 60097, Nashville, TN 37206 (L#2845)

If you need assistance with your purchases or want to discuss the genetics selling then please feel free to contact R & R Marketing Company. As a paid marketing agent for Edwards Land & Cattle we take pride in the opportunity to work closely with this program. We can assist you with your phone order and/or handle your bid in the most confidential manner. Email, call or text and we will be more than happy to assist.





2017 NAILE Grand Champion Limousin Bull 2018 North Carolina State Fair Supreme Champion Bull Owned by ELCX and Free Bird Farms, McMinnville, TN

ELCX KINGS LANDING

2018 NAILE Grand Champion Limousin Bull Owned by ELCX, Wies Limousin, Wellsville, MO & Davis Limousin, Brownwood, TX



ELCX ELEVATE 684E

Many Times Champion Female Owned by Cross Creek Farm, Jonesborough, Tennessee

exposition

Premier Breeder at the NAILE the last five years ... 2014 thru 2018!

Premier Breeder at the 2019 Eastern Regional Show

BOIL NORTH AMERICA INTERNUTIONAL LIVESTOCK EXPOSITION

HARPINE

INF

RIEAN NAT

HATERNAA LINOUSHU SHOW 2015 HORTH AMERICAN

2019 Ohio State Fair Open & Junior Show Grand Champion Limousin Female. Owned by the Sydney Sanders, Ohio

ELCX FOR THE WIN 323F

Ohio State Fair





2019 All-American Futurity Reserve Grand Champion Bull

2019 Eastern Regional Show Grand Champion Bull
 2019 All America

• 2019 All American Futurity Reserve Grand Champion Bull

This 50% Lim-Flex herd sire prospect is one of the finest to ever carry and represent the ELCX prefix. He is a gorgeous red and homozygous polled son of MAGS Winston. Winston is now deceased by is still one of the breed's most popular sires in the business and this young bull is one of the reasons why. His dam is AUTO Poem and one of the featured donors for Edwards Land & Cattle Co. She is a daughter of SAV Bismarck and from the breed popular MAGS Phantom's Prize. Phantom's Prize is the dam of such breed greats as the once Triple Crown winning bull MAGS WLR Usual Suspect and countless others. AUTO Poem is the dam of the once All American Futurity Supreme Champion bull ELCX Bulletproof for Edwards L & C and Owen Cattle Co.

This young bull has such a bright future in the business. He is super sound made and very big footed and sound in his structure. We admire this young calf for his very clean and appealing front end, strength down his topline and gorgeous profile. He meets all requirements in design, structure and for sure his predictable pedigree. His wins in the major shows have already shown us how well received he has been with other bulls.

Owned by Edwards Land & Cattle Co., FreeBird Farms, Hi-Lane Farm, Kendell Brothers, Bockenstedt Hill Top Farms



Embryos 72.5% Lim-Flex Double Polled Double Black **4** Grade 1, Conventional Embryos YW MA CEM ST DOC RF MS \$MTI YG SIRE 11 1.6 11 2.050 69 71 23 102 21 7 1.10 17 1.15 10 12 9 -7 25 0.63 -0.53 -0.38 -0.48 32.00 -0.28 43.71 TMCK DURHAM WHEAT 6030X DHVO DEUCE 132R **RIVERSTONE CROWN ROYAL** MAGS STRAWBERRY PIE HSF YOUR FANTASY MAGS WAR ADMIRAL HSF TINKERBELL S A V BISMARCK 5682 G A R GRID MAKER AUTO POEM 273Y S A V ABIGALE 0451 MAGS PHANTOMS PRIZE **GPFF BLAQUE RULON** ALCM KOOL TUNES

These embryos are sired by the popular Riverstone Crown Royal. He is the highly syndicated sire TMCK Durham Wheat and from the Riverstone famed donor HSF Your Fantasy. Riverstone Crown Royal was one of the top selling bulls in Canada in year 2016 and his calves are highlighted here in this sale. He is owned by Stowers Limousin, Bridgeport, TX, P Bar S Ranch, Sand Springs, OK and Canadian rights are owned by Riverstone Cattle Company. He is not on the open market at this time and which makes his calves that much more appealing to most prominent breeders. Crown Royal just happens to be a full brother to the newly purchased herd sire for Edwards Land & Cattle Co., Riverstone Exodus as well as the breed's most prominent show heifer to ever exist in the entire breed, Riverstone Charmed. She is the leading donor for the Ratliff Family and partial embryo interest is owned by Stowers Limousin.

The mating of Crown Royal back on the proven AUTO Poem will have exciting results for the new owner of these embryos.



4 (ira		2.5% I 1, C								~	^{3lack}	ì
SIRE DAM	CED 8 13	BW 1.9 -0.5	WW 81 52	YW 125 86	MA 28 19	CEM 7 7	SC 1.30	ST 8 12	DOC 5 11	CW 28 18	RE 1.19 0.11	YG -0.50 -0.11	MS -0.08 0.21
	D S WA	HVO ZOW	DEUC	CE 132	R			GP AN	FF BL IY JO	AQUI DHAI	E RULO N 20L Ead c	ON	0.01
PBRS	M S AUI	AGS ' Drey						MA MA	GS M GS T	ANU HE G		AL.	

PBRS Audrey 346A is the dam of the 2106 All American Futurity Supreme Champion Female

PBRS Audrey 346A was a top purchase from our good friends at P Bar S Ranch, Sand Springs, OK. She is a daughter of MAGS Yip from a purebred Angus daughter of J Bar 7 Alliance 6869. Edwards Land & Cattle Co. have possession of this female and Davis Limousin, Brownwood, TX own embryo interest in this female. She is double black and homozygous polled and a 50% Lim-Flex female. She scanned a 4.450 for IMF and as you can see in her picture she is made as perfect as you would ever want one.

These embryos are sired by the deceased and very popular sire MAGS Wazowski. He is the son of DHVE Deuce from BOHI Red Robin. He is one of the all-time great sires that died way to early.



Dam. EBFL San Jose 170X

	Homozygous Polled	50	
Grade 1, Convi	entional Fmh	rvns o	
ruiuuo i, oonn		1900 5	

YG MS \$MTI CED BW WW YW MA CEM ST DOC CW RF 3.2 0.8 114 182 96 11 26 1.60 13 13 22 12 63 32 1.00 0.80 -0.01 0.25 73.81 -0.15 0.44 65.69 9 9 5 5 DAM 61 1.52

MAGS ALI TMCK CASH FLOW 247C TMCK NINA 17X

S A V PIONEER 7301 EBFL SAN JOSE 170X TMCK SAN JOSE 170U

CONNEALY CONSENSUS 7229 MAGS YOKO S A V PIONEER 7301 DVFC NINA 239U SAV FINAL ANSWER 0035 S A V BLACKBIRD 5297 G A R PREDESTINED MAGS SAN JOSE

Sired by the Lim-Flex sire TMCK Cash Flow, a proven son of MAGS Ali and one of the finest in the business. He was mated to the matriarch ELCX donor. 170X.

EBFL San Jose 170X. She is a daughter of SAV Pioneer 7301 and from the GAR Predestined daughter, TMCK San Jose 170U. 170U is the \$60,000 half interest valued donor at Tubmill Creek Farm. 170X is the proven donor and one of the leading females in transplant for ELCX. EBFL San Jose 170X offers an amazing set of EPD's and is one of the very best ELCX donors!

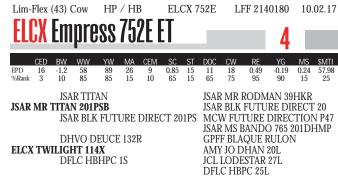
BUFORD ERICA 9312

J BAR 7 ALLIANCE 6869 LCC ERICA LG008

\$MTI 55.68 54.57



Dam, ELCX Twilight 114X

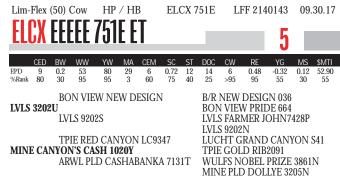


A.I. 12.03.18 to AUTO Direct Drive 107D (NPM 2110676); P.E. 12.11.18 to 8.09.19 to ELCX Ethan 718E (LFM 2135456) (HP/B 25%)

ELCX Empress 752E ET is sure to 'impress' you and so much more. She is a homozygous black and homozygous polled daughter of JSAR Mr Titan 201PSB. Her dam is ELCX Twilight 114X, is quite the impressive daughter of DHVO Deuce. ELCX Twilight 114X was the 2013 Denver National Stock Show Purebred Champion Limousin Female. Twilight is known as one of the top purebred females in the breed. She produced the popular SSTO Best Bet herd sire. He's a son of SAV Hesston and is a favorite of many. This female ranks in the top 10% of the breed for birthweight and her marbling and milk EPDs rank in the top 15%.

Bred Females

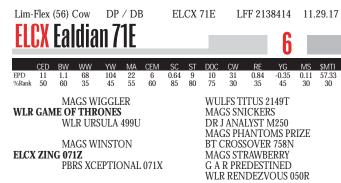




P.E. 12.11.18 to 8.09.19 to ELCX Ethan 718E (LFM 2135456) (HP/B 25%)

This female is about as complete and elegant as they come. We love this one's overall design, length of body, smoothness of lines and how powerfully she hits you. ELCX EEEEE 751E ET is out of a Bon View New Design 1407 son, LVLS 3202U. She is homozygous black and heterozygous polled. She has an impressive milk EPD that ranks in the top 3% of the entire breed. So if you're looking for a maternal powerhouse of a female- look no further than here.





P.E. 12.11.18 to 8.09.19 to ELCX Ethan 718E (LFM 2135456) (HP/B 25%)

This female is packed full of genetic excellence. ELCX Ealdian 71E is a daughter of the great WLR Game of Thrones bull and her dam is ELCX Zing 071Z. ELCX Zing 071Z is a MAGS Winston daughter from the impressive PBRS Xceptional 071X female. She is so well-designed and is super unique in her build. Striking is how we like to describe this one. She's free-moving, sleek-fronted and is super square in her hip. This female is equally as impressive on paper. We are confident this is a sure-fire donor in the making and one that will be an asset for many years to come. This female is double black and double polled.

Bred Females



Lim-	Flex ((50) (Cow	DP	/ HE	3	PBR	S 72	238E	LF	FF 212	8417	09.	01.17
PR	RS	79	38F									7		
		16	UUL											
	CED	BW	WW	YW	MA	CEM	SC	ST	DOC	CW	RE	YG	MS	\$MTI
EPD %Rank	12 35	0.7 45	55 95	82 95	30 2	7 35	1.16 30	12 40	12 50	6 >95	0.32 >95	-0.18 90	0.01 50	48.37 80
RIVE	RSTO	ONE (ICK DU C ROW	N RO	YAL		6030)X	MAC	S STI		ERRY F		
			F YOU			-	1000		HSF	TINK	ERBE			
P BAI	R S 10)30	F/KLR Z ELLI						B C I CON	MIGN INEAI	ONNI LY FRE	NCE 69 E'S LO EIGHT ELITE	LA 41 LINE	R

P.E. 12.11.18 to 8.09.19 to ELCX Ethan 718E (LFM 2135456) (HP/B 25%)

PBRS 7238E is another Riverstone Crown Royal female that deserves some serious attention. Moderate in her frame, but boy is she packed full of power and dimension. When you study this female, we're confident you'll fall in love with her style and her ability to move with incredible flexibility. She is homozygous black and double polled. We are confident she'll be a whale of a momma, but her milk EPD says it all. She is ranked in the top 2% of the breed for milk. This is the kind of female that will catapult your herd to the next level with style and build like this.

Lim-Flex (50) Cow	DP / HB	PBRS 72	242E L	FF 212	128601 09.06.17			
PBRS 7242E					8			
CED BW WW EPD 10 2.4 63 %Rank 65 90 60	YWMACEM10329545380	SC ST - 9 - 80	DOC CW 11 5 65 >95	RE 0.31 >95	YG -0.19 90	MS -0.02 60	\$MTI 49.96 70	
RIVERSTONE CROW HSF YOU	URHAM WHEA' I n Royal Jr Fantasy Emblazon Y9		DHVO D MAGS ST MAGS W HSF TINI EXAR EM	'RAWBI AR ADN KERBEI	ERRY F MIRAL LL			
P BAR S 452 Buford	QUEEN 285Z		THREE T COLEMA BUFORD	N TRA	VELER	2 7 4 9		

P.E. 12.11.18 to 8.09.19 to ELCX Ethan 718E (LFM 2135456) (HP/B 25%)

This female is simply a tank. We've always admired how big big boned and stout made this female is, but truly how she ties it all together in an elegant, maternal package. PBRS 7242E is a daughter of Riverstone Crown Royal and from a Buford Emblazon Y92 daughter, P Bar S 452. We are confident she has all of the pieces to do some damage as a future donor female. It's hard to find females with this much depth of body and rib shape that are still feminine in their makeup. She ranks in the top 3% of the breed for milk. This female is homozygous black and double polled.



ELCX Benchwarmer DAUGHTERS

Lim-	Flex	(37)	Cow	DP /	/ Bla	ck	EL	CX (20E	LI	FF 214	1006	11.	10.17
ELC	<u>;x</u>	Ext	ra l	Cas	h ()20	E					9		
EPD %Rank	CED 11 50	BW 1.0 55	WW 60 75	YW 94 75	MA 24 60	CEM 8 20	SC 1.12 30	ST 12 40	DOC 15 20	CW 18 75	RE 0.22 >95	YG -0.09 >95	MS 0.22 15	\$MTI 56.88 30
ELCX	BEN	ICHV	(TTY I Varm Fo sai	ER 36	3B				MY1 JCL	TY C LODE	STAR	TESS 90 27L		
MINI	E CAI	NYON	IE REI N'S CA WL PL	SH 10	20Y			1T	LUC TPIE WU	HT G GOL LFS N	RANE D RIB Oble	ROSE CAN 2091 PRIZE LEY 32	YON 3 3861	

A.I. 12.14.18 to Riverstone Exodus (CPM 4088530) (H/H PB); P.E. 12.11.18 to 8.09.19 to ELCX Ethan 718E (LFM 2135456) (HP/B 25%)

This female is so very sound in her structural correctness, soft in her pasterns and flexible off both ends of her skeleton. She is long and extended through her front end and is clean in her lines. For a female to be this stylish and complete, she's also super thick made down her top and when she's walking away from you. ELCX Elsee 520E is a homozygous black, homozygous daughter of WLR Game of Thrones. Her dam is the impressive HCC 616 Georgina 5204 female. Her marbling EPD ranks in the top 10% of the breed. Buy with confidence in knowing that this is a tremendous daughter of WLR Game of Thrones.

Lim-Flex (46) Cow HP / DB ELCX 510E LFF 2159694 03.18.17 ELCX Eleventh Hour 510E CED BW WW YW MA CEM SC ST DOC CW MS \$MTI RE 0.21 >95 -0.13 0.13 54.26 95 30 45 EPD 11 %Rank 50 1.3 65 60 75 98 60 26 15 $\frac{12}{40}$ 12 50 17 80 7 35 S A F FOCUS OF E R MYTTY IN FOCUS **ELCX BENCHWARMER 363B** MYTTY COUNTESS 906 SSTO SADIE 6854S JCL LODESTAR 27L THOMAS LUCY ROSE 9509 EXLR REVIEW 7153R AUTO BLACK DAKOTA 129J **ELCX COOL CHICK 510C** EXLR 199H PBRS TAINTED LOVE 257T JCL LODESTAR 27L SEDGWICKS PRIDE 7984

Lim-Flex (43) Cow	DP / HI	В	EL	CX 3	811E	Ll	FF 215	5793	04.	29.17
ELCX End Ga	ame 3	11E						12		
CED BW WW	YW MA	CEM	SC	ST	DOC	CW	RE	YG	MS	\$MTI
EPD 11 1 60 %Rank 50 55 75	$ \begin{array}{r} 98 & 23 \\ 60 & 45 \end{array} $	8 20	1.48 10	$\begin{array}{c} 14 \\ 20 \end{array}$	14 25	19 75	0.14 >95	-0.04 >95	0.20 20	55.97 35
	N FOCUS						US OF			
ELCX BENCHWARM SSTO SAI	ER 363B DIE 6854S						OUN I ESTAR	TESS 90 27L)6	
MAGS X	(LOID						LUCY FUCE	ROSE 132R	9509	
ELCX ENCHANTED							ONDA			
5510 SAI	DIE 6854S						ESTAR LUCY	Z/L ROSE	9509	

Lim-	Flex	(34)	Cow	DP	/ HI	3	ELO	CX 2	235E	L	FF 212	26662	04.	27.17
FII	P.X	Fui	lal	93 5	iF -							1/		
	UN	LY	uui	LUU								- 14		
	CED	BW	ww	YW	MA	CEM	SC	ST	DOC	CW	RE	YG	MS	\$MTI
EPD 0/Doub	12 35	-0.1 25	62 65	98 60	24 30	9 10	1.57 10	12 40	11 65	19 75	0.24 >95	-0.06	0.33 10	61.28 15
%Rank	30	20	60	60	30	10	10	40	60	75	>95	>95	10	15
		MY	TTY I	N FO	CUS				SAI	FOC	US OF	FER		
ELCX	K BEN	NCHV	VARM	ER 36	3B				MYT	TY C	OUNT	TESS 90)6	
		SST	TO SAI	DIE 68	354S				JCL	LODE	ESTAR	27L		
									THO	OMAS	LUCY	ROSE	9509	
		AU	TO W	ILL PO	OWE	R 160X	K		GΑ	R PRI	EDEST	INED		
ELCX	CAT	ICH	ME 23	5C					AUT	'O RE	BECA	292S		
		AU	TO BA	ARBIE	235Z				MAG	GS WA	ZOWS	SKI		
									EXL	R BAF	RB 170	R		

P.E. 12.11.18 to 8.09.19 to ELCX Ethan 718E (LFM 2135456) (HP/B 25%)

This ELCX Benchwarmer daughter is one to study in detail. ELCX Eleventh Hour 510E is homozygous polled and double black. This female is sure to capture your attention as soon as you set foot in the pen sale day. She is super long-spined, maternal in her design and stands on a beautifully designed structure. We love this one's femininity through her front one third and her ideal hip structure. She ranks in the top 15% of the breed for milk.

P.E. 12.11.18 to 8.09.19 to ELCX Ethan 718E (LFM 2135456) (HP/B 25%)

This one meets all the important requirements when searching for a great female to add to your herd. She is sound, big boned, deep bodied and is smooth in her lines. ELCX End Game 311E is homozygous black and double polled. She ranks in the top 20% of the breed for marbling. Her dam is a MAGS Xyloid daughter, ELCX Enchanted 311A.

P.E. 11.29.18 to 2.18.19 to

ELCX Campfire 508C (LFM

2095839) (P/HB 50%); P.E.

3.01.19 to 8.09.19 to ELCX

Ethan 718E (LFM 2135456)

maternal power and we are confi-

dent she'll be a phenomenal can-

didate for any cattleman. ELCX

Equal 235E is from an AUTO

Will Power 160X daughter. ELCX

Catch Me 235C. Catch Me's dam

is AUTO Barbie 235Z who is a

powerhouse of a donor that is al-

ways a crowd favorite. We admire

the sogginess, femininity and structural correctness this female

has. This one has the doing ability

to be in production for many years

to come. She is homozygous black

and double polled. She ranks in

the top 10% for marbling.

This female excels in terms of

(HP/B 25%)

Lim-Flex	(37) C	low	DP	/ HE	;	EL	CX	12E	Ll	FF 213	9664	10.	02.17
ELCX	Enj	oy 1	12E								11		
CED EPD 12 %Rank 35	BW 1.1 60	WW 66 45	YW 104 45	MA 23 45	CEM 8 20	SC - -	ST 12 40	DOC 11 65	CW 18 75	RE 0.42 95	YG -0.20 85	MS 0.16 25	\$MTI 57.48 30
ELCX BE LH YAKI	NCHW SST LH I TY JUN	O SAE Rode	E R 36 DIE 68 IMAS IMAS	3B 54S FER 3				MYT JCL THO JCL VER GPF	TY C LODE DMAS LODE MILIO F BLA	ESTAR LUCY ESTAR ON E H	TESS 90 27L ROSE 27L BLACK RULON	9509 BIRD	9546

P.E. 12.11.18 to 8.09.19 to ELCX Ethan 718E (LFM 2135456) (HP/B 25%)

LCX Enjoy 12E is a female we know you'll more than 'enjoy' when you lay eyes on her. She is stout made, feminine in her front one third and stands on a great structure. This female tracks with such confidence on the move and we know it will serve her well in production. She is from an LH Rodemaster 338R daughter, LH Yakity June 124Y. She is homozygous black and double polled.

Lim-Flex (43) Cow DP / DB ELCX 250E LFF 2155794 03.04.17 **ELCX** Elexa 250E YW MA CEM SC ST DOC CW RE YG MS \$MTI CED BW WW 0.23 -0.07 0.24 >95 >95 15 EPD 12 %Rank 35 99 60 1.38 15 13 25 14 25 23 60 -0.07 0.24 57.98 0.7 61 23 45 8 20 45 70 25 MYTTY IN FOCUS S A F FOCUS OF E R **ELCX BENCHWARMER 363B** MYTTY COUNTESS 906 SSTO SADIE 6854S JCL LODESTAR 27L THOMAS LUCY ROSE 9509 MAGS XYLOID DHVO DEUCE 132R ELCX CELLULAR 250 C BOHI RHONDA 314R ELCX ZEMMIE 507Z MAGS WINSTON MAGS TAPESTRY

P.E. 12.11.18 to 8.09.19 to ELCX Ethan 718E (LFM 2135456) (HP/B 25%)

This super long-sided female ties together maternal and growth characteristic so eloquently that she's a prime candidate for your program. ELCX Elexa 250E is double black and double polled. Her marbling EPD ranks in the top 15% of the breed. We admire how neatly balanced this female is. Her dam, ELCX Cellular 250C is a MAGS Xyloid daughter.

Lim-Flex (37) Cow	DP / DB	ELO	CX 1	58D	Ll	FF 212	23579	10.01.16		
ELCX Donna	158D						15			
CED BW WW EPD 14 -0.5 59 %Rank 15 15 80	YWMACEM94248753020	SC 1.58 10	ST 13 25	DOC 14 25	CW 17 80	RE 0.29 >95	YG -0.12 95	MS 0.20 20	\$MTI 56.12 35	
MYTTY II ELCX BENCHWARME SSTO SAE MAGS Y-A OCCC BAKANA 158B JEPS SARA	R 363B JIE 6854S			MYT JCL THO TC A MAO CAL	TTY C LODE DMAS ABERI GS UA O BRI	ESTAR LUCY DEEN HUKA ICKYA	TESS 9 27L ROSE 759	9509 2W		

P.E. 11.27.18 to 6.01.19 to ELCX Caesar 331C (LFM 2082808) (P/HB 56%)

ELCX Donna 158D is double black and double polled. She's got a super versatile set of numbersher birthweight ranks in the top 15% of the breed and marbling ranks in the top 20%. This female is about as dual purpose as they come around here. She offers so much in terms of her phenotype and her EPD profile that you'll want to be sure she ends up in your pasture. ELCX Donna 158D offers such a great disposition and she's got that maternal look we all are in search of for females. She is out of a MAGS Y-Axis daughter. OCCC Bakana 158B. This one will go on a do great things for one lucky cattleman.

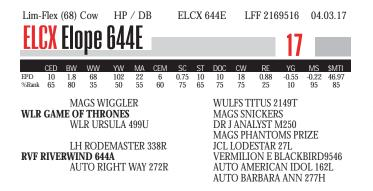
WLR Game of Thornes DAUGHTERS



P.E. 11.29.18 to 2.18.19 to ELCX Campfire 508C (LFM 2095839) (P/HB 50%); P.E. 3.01.19 to 8.09.19 to ELCX Ethan 718E (LFM 2135456) (HP/B 25%)

This female is neatly balanced and is incredible to watch on the move. She's long in her spine and great on her feet and legs. You'll understand her worth once you lay eyes on her sale day and you'll keep coming back to her. She's incredibly smooth in her design and is so capacious in her center body. ELCX Elisa 035E is homozygous black and homozygous polled. Her marbling EPD ranks in the top 3% of the breed. Her dam, Spring Creeks Blackbird 1039 is out of the EXAR Blackbird 4586 female.





P.E. 12.11.18 to 8.09.19 to ELCX Ethan 718E (LFM 2135456) (HP/B 25%)

A tremendous replacement female candidate in ELCX Elope 644E. She is backed by such a powerful cow family and anyone that views her can't take their eyes off of her. We are confident this female won't miss a beat in production. She is soft-patterned and sound structured. She is homozygous polled and heterozygous black. She ranks in the top 20% for milk. She is from an LH Rodemaster daughter, RVF Riverwind 644A.

% Limousin (81) Cow DP / Black ELC 039E NXF 2127350 09.01.17 FICX FIlie N39F DOC CW RF \$MTI YW EPD 13 0.2 64 96 19 %Rank 25 30 45 55 80 0.67 55 -1 19 >95 45 1.09 30 12 50 -0.64 40 0.32 43.02 7 35 60 60 MAGS WIGGLER WULFS TITUS 2149T WLR GAME OF THRONES MAGS SNICKERS WLR URSULA 499U DR J ANALYST M250 MAGS PHANTOMS PRIZE GV LINEBACKER 636U **OKLF LINEBACKER 341L RRDC 3039 A** GV MISS LODESTAR 6633S RRDC 157 S GV COOKIE 206K RRDC 355J

P.E. 11.29.18 to 2.18.19 to ELCX Campfire 508C (LFM 2095839) (P/HB 50%); P.E. 3.01.19 to 8.09.19 to ELCX Ethan 718E (LFM 2135456) (HP/B 25%)

This female is massive in her rib shape and depth. We love how sound in her structure she is and she's got all of the parts of a future donor and breed leader. When you study this female from the ground up and analyze her lineage, you'll understand why we always say this one is hard to part with. ELCX Ellie 039E is double polled and a daughter of WLR Game of Thrones.





Sire of Lots 16 - 22, WLR Game of Thrones

Lim-Fle	_ `´		HP		3	EL	CX 5	520E	Ll	FF 214	1007	10.	09.17
ELU	(Els	see	5 ZU	lŁ							19		
EPD 1 %Rank 5	1 0.5		YW 101 55	MA 20 75	CEM 5 80	SC 0.9 55	ST 9 80	DOC 11 65	CW 17 80	RE 0.47 95	YG -0.16 90	MS 0.31 10	\$MTI 62.30 10
WLR G. HCC 6I	AME (W R 6 GEO	/LR URS	ONES SULA OF 41 5204	499U B20 6	807	3		MAC DR J MAC D H RITA TC H	GS SN ANA GS PH D TR A 4B2(FORE)	AVELI) OF C FRON	250 M250 DMS PF ER 680 DFB1	7	

A.I. 12.14.18 to Riverstone Exodus (CPM 4088530) (H/H PB); P.E. 12.11.18 to 8.09.19 to ELCX Ethan 718E (LFM 2135456) (HP/B 25%)

We are particularly fond of this female. She is from a proven pedigree and she's got the looks to match. When we think of standout females this is a one that's always on our mind. She brings so much to the table- phenotype, genetic excellence and great structure. ELCX Elsee 520E is homozygous polled and homozygous black. She is out of the great HCC 6I6 Georgina 5204 female. Her marbling EPD ranks in the top 10% of the breed.

Lim-	Flex	(31) (Cow	HP	/H	3	ELO	CX (017D	LF	F 212	48583	10.	05.16
ELI	CX	De	ep	Tie	s 0	17[]					20		
	CED	BW	ww	YW	MA	CEM	SC	ST	DOC	CW	RE	YG	MS	\$MTI
EPD %Rank	14 15	$0 \\ 25$		101 55	22 55	7 35	1.11 30	11 55	11 65	28 40	0.63 75	-0.17 90	0.50 1	69.51 2
WLR	GAN		GS W F THR								TUS 2 ICKER			
		WI	R UR	SULA	499U						LYST N ANTO	A250 MS PR	ZIZE	
		RII	TO 70	65 OF	RIT/	4 5M4	6 OB		SS O	BJEC	TIVE 7	510 0	Г26	
RITA	0T1'	7 OF 1	RITA 7	7MP1	7065	i i			RITA	1 5M4	6 OF 2	536 PF	SED	
		RII	TA 7M	P1 OF	RTIA	A 3X29) PRE	D			DEST	INED 536 EX	Р	

P.E. 11.23.18 to 2.05.19 to Riverstone Exodus (CPM 4088530) (H/H PB); P.E. 3.20.19 to 8.15.19 to ELCX Benchwarmer 363D (LFM 2059017) (H/H 25%)

This is a deep-centered, neatly balanced female that is so feminine in her appearance. ELCX Deep Ties 017D is homozygous black and homozygous polled. She is a chart topper when it comes to marbling- she ranks in the top 1% of the entire breed. Not only is she impressive on paper, but this female just has a superb look and design. Buy with confidence in this one's number profile and her exciting future.



Dam of Lot 21, MAGS Tapestry



Dam of Lot 22, AUTO Barbie 235Z

Lim-	Lim-Flex (56) Cow										LFF 2145167			11.04.16	
EL	CX	De	Tap) 6 8	try	25	OD					21			
FPD	CED	BW	WW	YW	MA	CEM	SC	ST	DOC	CW	RE	YG	MS	\$MTI 53.99	
%Rank												53.99 45			
		MY PEST	AGS W F THR LR URS TTY I RY AGS GI	ONES SULA N FO	499U CUS				MAC DR J MAC S A I MYT EXL	GS SN ANA GS PH F FOC TTY C R DAI	US OF	2S M250 MS PR F E R FESS 90 353G			

P.E. 11.23.18 to 2.05.19 to Riverstone Exodus (CPM 4088530) (H/H PB); P.E. 3.20.19 to 8.15.19 to ELCX Benchwarmer 363D (LFM 2059017) (H/H 25%)

We are so proud to offer this female because of her pedigree and her donor potential. She has such a maternal look to her, we can only imagine the offspring she will raise in your pastures. ELCX De Tapestry 250D is homozygous black and double polled. She is out of a tremendous MYTTY In Focus daughter, MAGS Tapestry.

Lim-Flex (56) Cow						ELCX 235D			LFF 2123587		10.07.16			
ELL	<u>;X</u>	De	stir	1y 2	35	D						22		
EPD %Rank	CED 10 65	BW 1.7 75	WW 70 30	YW 106 40	MA 21 65	CEM 6 60	SC 0.95 55	ST 9 80	DOC 7 95	CW 18 75	RE 0.8 40	YG -0.38 40	MS 0.06 40	\$MTI 56.52 35
WLR AUT(MA RBIE	AGS W F THR LR UR AGS W 235Z LR BA	ONES SULA AZOW	499U /SKI				MAC DR J MAC DHV BOH BOH	GS SN ANA GS PH /O DI HI REI I VIEV	EUCE D ROB	RS M250 DMS PF 132R BIN 282 V DES	R	407

P.E. 11.27.18 to 6.01.19 to ELCX Caesar 331C (LFM 2082808) (P/HB 56%)

This nicely balanced, high quality female is phenotypically and genetically stacked. We can't say enough about this one. She's super in her lines, deep bodied and she's flexible off both ends of her skeleton. ELCX Destiny 235D is homozygous black and double polled. She is out of AUTO Barbie 235Z, a MAGS Wazowski daughter. You'll want to have this female on your shortlist for sale day!

Lim-Flex (54) Cow DP / HB ELCX 451D LFF 2149393 09.02.16 ELCX Denali 451D CED BW ww YW CEM ST DOC RE YG MS \$MTI 0.22 59.80 105 40 0.75 55 FPD 16 3 -0.7 15 66 45 21 65 11 0.51 13 25 14 34 25 -0.20 %Rank 2 90 25 85 15 MAGS WINSTON BT CROSSOVER 758N MAGS AVIATOR MAGS STRAWBERRY MAGS XTRA REST DHVO DEUCE 132R MAGS UNREST EXAR UPSHOT 0562B EXAR DENVER 2002B **HBRL BASHFUL 451B** EXAR ROYAL LASS 1067 HBRL ZAVVI 253Z **RUNL STETSON 850S** HBRL XPANDED 061X

MAGS Aviator DAUGHTERS



Sire of Lots 23 - 25, MAGS Aviator

Lim-Flex (42) Cow	DP / HB	EL	.CX 5	56E	LFF 2138409			09.04.17				
ELCX Eve 55	6E						24					
CED BW WW YW MA CEM SC ST DOC CW RE YG MS SMTI EPD 13 0.8 69 110 22 8 0.6 11 14 38 0.69 -0.13 0.26 61.42 %Ramk 20 50 30 30 55 20 85 55 25 15 65 95 10 15 MAGS WINSTON BT CROSSOVER 758N BT CROSSOVER 758N BT CROSSOVER 758N State State												
COLE WI LSTO COOKIE 556C	FRA REST		M D M C C C	IAGS S HVO IAGS I OLEN OLE N ONNI	STRAV DEU(UNRE IAN P MISS H EALY	VBERI CE 132 ST RODU VIRSTI CONS	RY	I 6162 S 7229	S			

P.E. 12.11.18 to 8.09.19 to ELCX Ethan 718E (LFM 2135456) (HP/B 25%)

P.E. 11.23.18 to 2.05.19 to Riverstone Exodus (CPM 4088530)

Another MAGS Aviator daughter that deserves your attention.

ELCX Denali 451D ranks in the top 15% of the breed for both her

birthweight and marbling EPDs. She is homozygous black and dou-

ble polled. Her dam is HBRL Bashful 451B, an EXAR Denver

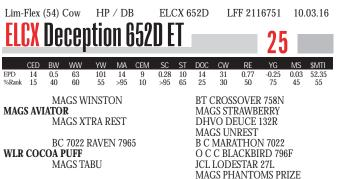
2002B daughter. This female has always impressed us with her style

(H/H PB); P.E. 3.20.19 to 8.15.19 to ELCX Benchwarmer 363D

(LFM 2059017) (H/H 25%)

and production oriented look.

Here is one of our favorite MAGS Aviator daughters. Aviator is such a phenomenal dual purpose sire and his offspring are some of our favorites. ELCX Eve 556E ranks in the top 10% of the breed for marbling. She is homozygous black and double polled. She is out of a COLE Windfall 144W daughter, LSTO Cookie 556C. We can't get enough of this female's neatness of lines and her big, soggy middle. She's super square out of her hip, adequately muscled and we love her smoothness of structure. From the time she hit the ground we've admired her commanding presence and her femininity.




P.E. 12.15.18 to 6.01.19 to ELCX Caesar 331C

This MAGS Aviator daughter comes from some of the best genetics in the breed. ELCX Deception is from a BC 7022 Raven 7965 female, WLR Cocoa Puff. This one is carrying on her mother's legacy and will pass it on to future generations. You'll want ELCX Deception in your arsenal of females. Don't miss this rare opportunity to introduce this pedigree into your herd. She is homozygous polled and heterozygous black.



Two FULL SIBS



P.E. 11.29.18 to 2.18.19 to ELCX Campfire 508C (LFM 2095839) (P/HB 50%); P.E. 3.01.19 to 8.09.19 to ELCX Ethan 718E (LFM 2135456) (HP/B 25%)

ELCX Enchanted 730E ET is all that and then some. She is a red, homozygous polled female out of SYES Best Buy 316B. Her dam is the great WLR Cocoa Puff female. Where we really admire this female is in her build and flexibility on the move. We are confident this one will remain functional in any program for many years down the road.

P.E. 11.29.18 to 2.18.19 to ELCX Campfire 508C (LFM 2095839) (P/HB 50%); P.E. 3.01.19 to 8.09.19 to ELCX Ethan 718E (LFM 2135456) (HP/B 25%)

A full sib to ELCX Enchanted 730E that carries all the same desirable attributes of her sister. This female is an elite breeding piece you'll want in your pastures. It isn't every day that you find two full sibs that are this solid. ELCX Ebate 735E ET is homozygous polled and double black. Now is a great opportunity to take advantage of this lineage and hard work.

Lim-Flex (62) Cow DP / HB ELCX 346E LFF 2136128 05.25.17 $\begin{array}{cccc} -0.21 & 0.07 & 51.51 \\ 85 & 40 & 65 \end{array}$ 0.31 >95 EPD 10 %Rank 65 1.5 70 57 85 22 55 12 40 14 25 20 70 92 80 6 60 DHVO DEUCE 132R GPFF BLAQUE RULON MAGS XYLOID AMY JO DHAN 20L BOHI RHONDA 314R EXLR NEW GENERATION 071M DAVIS ROSETTA 9514 MAGS YIP MAGS THE GENERAL **PBRS AUDREY 346A** AUTO CARMINDA 656S **BUFORD ERICA 9312**

J BAR 7 ALLIANCE 6869 LCC ERICA LG008

P.E. 11.29.18 to 2.18.19 to ELCX Campfire 508C (LFM 2095839) (P/HB 50%); P.E. 3.01.19 to 8.09.19 to ELCX Ethan 718E (LFM 2135456) (HP/B 25%)

Here is a MAGS Xyloid daughter that exemplifies everything that he injects into his offspring. She's got a great look and will be super versatile in any breeding program. ELCX Elope 346E is out of an impressive MAGS Yip daughter, PBRS Audrey 346A. This female is moderately made and is great on her feet and legs. We admire her rib shape, neatness of structure and depth of body. She is homozygous black and double polled.

MAGS Xyloid DAUGHTERS



Lim-Flex (37) Cow	В	ELO	CX 4	28D	LFF 2149152			11.18.16		
ELCX Derby	4280							29		
CED BW WW EPD 12 1.5 62 %Rank 35 70 65	YW MA 102 28 50 5	CEM 8 20	SC -	ST 12 40	DOC 14 25	CW 30 35	RE 0.34 >95	YG -0.06 >95	MS 0.36 4	\$MTI 62.51 10
DHVO D Mags Xyloid Bohi Rh G a r ex PCF Expectation 1	IONDA 31	.4R DN 491	5		AMY EXL DAV N BA	' JO D R NE\ IS RO AR EN	HAN VGEN SETTA IULAT	RULON 20L Jerat Jerat 10n e 10n e R 2421	ION)71M
P C F FAN	JNIE LEAI	E 220					ADTIM IA 562			

P.E. 11.27.18 to 6.01.19 to ELCX Caesar 331C (LFM 2082808) (P/HB 56%)

ELCX Derby 428D is one to take a special look at. It's hard to find females this deep bodied and long spined. She is smooth in her design, level in her hip and flexible off both ends of her skeleton. This female is a statistical gem when it come to number profiles. She ranks in the top 4% of the breed for marbling and the top 5% for milk. Her dam, PCF Expectation Headtime 428 is a GAR Expectation 4915 daughter. She is homozygous black and double polled.



Lim-Flex (62) Cow DP / DB ELCX 340E LFF 2169549 04.20.17 <mark>ELCX</mark> Emy 340E SC ST DOC CW RE MS \$MTI MA CEM EPD 12 1 60 %Rank 35 55 75 95 70 14 25 28 40 0.44 95 24 30 7 35 12 40 -0.21 -0.01 49.47 85 55 75 DHVO DEUCE 132R GPFF BLAQUE RULON MAGS XYLOID AMY JO DHAN 20L BOHI RHONDA 314R EXLR NEW GENERATION 071M DAVIS ROSETTA 9514 MAGS YIP MAGS THE GENERAL PBRS AMY 340A AUTO CARMINDA 656S **BUFORD ESSA 9022** J BAR 7 ON TIME 6537 J BAR 7 ESSA'S AUDREY 338

P.E. 11.29.18 to 2.18.19 to ELCX Campfire 508C (LFM 2095839) (P/HB 50%); P.E. 3.01.19 to 8.09.19 to ELCX Ethan 718E (LFM 2135456) (HP/B 25%)

This female is one of the finest individuals in terms of balance and broodiness. She is remarkable on the move and tracks with such comfortable confidence. ELCX Emy 340E is homozygous black and double polled. She is out of a MAGS Yip daughter, PBRS Amy 340A. If you're looking for a female to be a standout in your program. here's the one!



A.I. 1.30.19 to RLBH Days of Thunder (LFM 2120057) (HP/B 62%); P.E. 2.06.19 to 6.01.19 to ELCX Caesar 331C (LFM 2082808) (P/HB 56%)

ELCX Count On Me 398C is homozygous black and double polled. We have always had our eyes on this one since she hit the ground. She just has such a great look and is packed full of maternal power. This female is super sound in her structure and will blow you away when you lay eyes on her. She is out of a JCL Lodestar daughter, PBRS 389W.

Lim-Flex (62) Cow	DP / HB	ELCX	398C	LFF 2089	9690	03.27.15	
ELCX Count	on Me	398C			31		
CED BW WW EPD 11 1.4 60 %Rank 45 65 60	96 23	EM SC S 6 - 14 55 - 20	4 14 22	0.37		MS \$MTI 0.04 51.28 45 55	
MAGS XYLOID Bohi Rh	EUCE 132R IONDA 314R ESTAR 27L		AMY JO Exlr n Davis f Hunts	LAQUE R DHAN 2 EW GENI OSETTA HI-LITEI 'S CHEEF	0L ERATIO 9514 R 245G		
BT ECHO	O 33M			RNIA TR			



P.E. 11.27.18 to 6.01.19 to ELCX Caesar 331C (LFM 2082808) (P/HB 56%)

Woah. Here is a crazy elegant and powerful female that you can't miss. We love how long bodied and soggy this female is. She's got a near-perfect stance and is incredibly sound off both ends of her skeleton. ELCX Cartridge 618C is double polled and double black. Her dam, WLR Pistol Annie is from the impressive MAGS Phantoms Prize donor.

		· /		DP / DB ELCX 618C					618C	C LFF 2089700				10.08.15		
ELC	X	Ca	rtri	dge	; 6	18	C					32				
EPD %Rank										CW 25 50	RE 0.74 55	YG -0.34 50	MS -0.1 75	\$MTI 48.12 80		
MAGS	DHVO DEUCE 132R MAGS XYLOID BOHI RHONDA 314R									GPFF BLAQUE RULON Amy jo dhan 20L Exlr New Generation 071M						
WLR	S S INCENTIVE 9J17 WLR PISTOL ANNIE Mags Phantoms Prize								DAVIS ROSETTA 9514 SS OBJECTIVE T510 0T26 S 5 MISS FRAN P142 B76 GPFF BLAQUE RULON ALCM KOOL TUNES							



P.E. 12.22.18 to 4.17.19 to PBRS Add It Up (LFM 2041418) (H/H 60%)

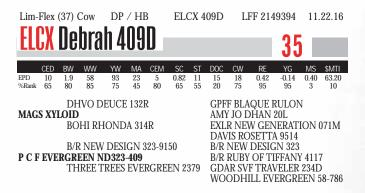
ELCX Anabelle 347A is a daughter of MAGS Xyloid. We have been really impressed with this female's design and build. She has such a powerful stance when she profiles and is super soggy middled. She is heterozygous black and heterozygous polled. Her dam, MAGS Satchel is out of the great BR Midland bull. Make sure to have this gal on your list to study on sale day!

Lim-Flex (62) Cow		ELCX 347A	LFF 2046921	11.10.13				
ELCX Annab	celle 347	'A	33					
CED BW WW EPD 10 1.7 56 %Rank 60 75 80	YW MA CEM 90 22 6 70 60 55	SC ST DOC 1 11 13 35 50 30	CWREYG170.6-0.3657065	MS \$MTI 0.06 51.83 40 50				
MAGS XYLOID	DEUCE 132R HONDA 314R	AMY EXL	F BLAQUE RULO! (Jo Dhan 20L R New Generat	ION 071M				
BR MIDL Mags satchel Mags la		TWI BR F EXL	DAVIS ROSETTA 9514 TWIN VALLEY PRECISIONE161 BR ROYAL LASS 7036-19 EXLR INTRIGUE 361G CHAZ MISS GRETA 7003G					

	Lim-Flex (62) Cow DP / DB					3	ELO	CX 4	10E	LFF 2126647			05.	05.18.17	
ELC	X	Els	ie 4	10	E							34			
EPD %Rank										CW 27 45	RE 0.43 95	YG -0.18 90	MS 0.04 45	\$MTI 52.38 55	
MAGS	DHVO DEUCE 132R MAGS XYLOID BOHI RHONDA 314R								AMY	JO D) ĤAN)71M	
PBRS	MAGS ZAMINDAR PBRS BELL 4100B OAK HILL MISS WIX 72S								EXLR NEW GENERATION 071 DAVIS ROSETTA 9514 BOHI TOP DOLLAR 7144T MAGS TAVISH S A V 8180 TRAVELER 004 OAK HILL MISS WIX 9402						

P.E. 11.29.18 to 6.01.19 to ELCX Campfire 508C (LFM 2095839) (P/HB 50%)

ELCX Elsie 410E is double polled and double black. This female comes from such an elite cow family. Her dam, PBRS Bell 4100B is a daughter of MAGS Zamindar. She has exceptional lines, is super smooth shouldered and elegant through her front one third. We admire how fresh this one is in her appearance and we are confident she'll be an exceptional foundation female for any program.



P.E. 11.23.18 to 2.05.19 to Riverstone Exodus (CPM 4088530) (H/H PB); P.E. 3.20.19 to 8.15.19 to ELCX Benchwarmer 363D (LFM 2059017) (H/H 25%)

ELCX Debrah 409D is another impressive MAGS Xyloid daughter. This one is sound, functional and stylish. We admire the way she ties such a powerful build into quite a unique and attractive package. She ranks in the top 3% of the breed for marbling. She is homozygous black and double polled

	Lim-Flex (65) Cow DP / DB					3	ELCX 006D			LFF 2123583			10.03.16			
ELC	ELCX Desi 006D											36				
EPD	CED BW WW YW MA CEM SC ST EPD 10 2.0 57 90 26 5 0.85 10 %Rank 65 85 85 85 15 80 65 65									CW 21 65	RE 0.48 95	YG -0.28 65	MS 0.10 35	\$MTI 53.24 50		
	DHVO DEUCE 132R									5 25 65 95 65 35 50 GPFF BLAQUE RULON AMY JO DHAN 201.						
Winds	MAGS XYLOID BOHI RHONDA 314R								EXLR NEW GENERATION 071M Davis Rosetta 9514							
ELCX	MAGS TEDDIE ELCX GUMMY BEAR 066 A CFLX COOKIE CUTTER 066U								G A R PREDESTINED EXLR 199H MAGS SASQUATCH AUTO COOKIE CUTTER 295R					15R		

P.E. 11.23.18 to 2.05.19 to Riverstone Exodus (CPM 4088530) (H/H PB); P.E. 3.20.19 to 8.15.19 to ELCX Benchwarmer 363D (LFM 2059017) (H/H 25%)

Efficiency and elite pedigree is this one to a T. If you like easy fleshing, sound moving, good ribbed cattle- then this is the one for you. She is a female that we beleive will have tremendous producing ability for so many years. ELCX Desi 006D is double black and double polled. She is from the ELCX Gummy Bear 066A female, a MAGS Teddie daughter. Her milk EPD ranks in the top 15% of the breed. This gal is the type that will bring attention to your herd.

Lim-Flex (37) Cow DP / HB ELCX 14E LFF 2169733 04.24.17 ELCX Echo 14E \$MTI 19 0.43 61.36 51 -95 95 >95 GPFF BLAQUE RULON AMY JO DHAN 20L DHVO DEUCE 132R MAGS XYLOID BOHI RHONDA 314R EXLR NEW GENERATION 071M DAVIS ROSETTA 9514 TWIN VALLEY PRECISIONE161 BR MIDLAND **SHAMROCKS JULIA 014P** BR ROYAL LASS 7036-19 SAR NEW DESIGN 036 8311 B/R NEW DESIGN 036 SAR TRANSFORMER 017 374

P.E. 12.11.18 to 8.09.19 to ELCX Ethan 718E (LFM 2135456) (HP/B 25%)

We just love this attractive, fresh female. She is so true in her makeup and design. When we think functional, this is what we think of. You can't help but be excited for this one's future. ELCX Echo 14E is homozygous black and double polled. She ranks in the top 2% of the breed for marbling. Her dam is a BR Midland daughter, Shamrocks Julia 014P.

EF Xcessive Force DAUGHTERS



20

Lim-Flex (56) Cow	/ DB	ELCX	FF 213	88411	10.	05.17			
ELCX Eada S	BOOE					39			
CED BW WW	YW MA CEM	SC S	T DOC	CW	RE	YG	MS	\$MTI	
EPD 13 -0.7 57 %Rank 20 15 85	88 18 8 85 90 20	1.4 9 10 8) 12 0 50						
EF XCESSIVE FORCI CFLX MC MAGS X ELCX UPDATE 300Z	OLLYS IMAGE	RS 201U	ROS DH' JCL DH' BOH G A	EWO VO DI PEPPI VO DI HI RH R PRI		NT 132R 314R TNED			

P.E. 12.11.18 to 8.09.19 to ELCX Ethan 718E (LFM 2135456) (HP/B 25%)

Females like this one are just simply hard to come by. When you study this one's pedigree and number profile- she's a no-brainer. We admire her cow power and impressive design. ELCX Eada 300E is double black. Her dam, ELCX Update 300Z is a MAGS Xyloid daughter and from the great SBLX Underthecovers 201U female. She ranks in the top 15% for birth weight.

Lim-Flex (50) Cow	HP / HB	ELCX 604D LFF 2107219					04.16
ELCX Delta	604D ET				38		
CED BW WW EPD 11 0.2 58 %Rank 50 30 85	YW MA CEM 92 19 8 80 80 20	SC ST 1.7 12 3 40	10 2	XW RE 28 0.3 40 >95	YG -0.06 >95	MS 0.25 15	\$MTI 57.16 30
EF XCESSIVE FORC CFLX M	OLLYS IMAGE		ROSEV DHVC JCL PE	8180 TRAV Nood Er Deuce 1 Sppermin	ICA 50 32R T		
MAGS UNLIKELY C	REDESTINED Andidate 'S Cheerleade	R 280G	G A R COLE	EW DESIG EXT 4206 FIRST DO CONFIDE	WN 46		ER

P.E. 11.23.18 to 2.05.19 to Riverstone Exodus (CPM 4088530) (H/H PB); P.E. 3.20.19 to 8.15.19 to ELCX Benchwarmer 363D (LFM 2059017) (H/H 25%)

Here is a female that is solid from the ground up. She's maternal in her design, long and level in her top and sound in her structure. Not only does this female capture your attention phenotypically, but her pedigree will blow you away. She's out of the great EF Xcessive Force bull. He was the Champion Lim-Flex Bull at the 2012 National Western and he goes back to Traveler 004 and out of a tremendous DHVO Deuce female. ELCX Delta 604D ET is homozygous black and homozygous polled. She is out of a GAR Predestined daughter, MAGS Unlikely Candidate. Her marbling EPD ranks in the top 15% of the breed.

Lim-Flex (63) Cow				DP	3				LFF 2135983		5983	09.25.17						
HW	IC.	RM	iss	<u>Ca</u>	mł	nid	IUN	<u>! ?</u> !	98F			10						
				UU		,,,,,,,,,,,,,,,,,,,,,,,,,,,,,,,,,,,,,,,	ge					40						
												\$MTI						
EPD	EPD 13 -0.4 66 102 17 8 1.2 6 11 30 0.48 -0.19 0 5											51.72						
%Rank	%Rank 20 20 45 50 95 20 20 >95										65 35 95 90 55 60							
		DA	A TRAV	/ELEF	2 004	703			S A V 8180 TRAVELER 004									
EF X(CESS	IVE F	ORCE					ROSEWOOD ERICA 5010										
		CF	LX MC	DLLYS	IMA	GE			DH	O DI	EUCE 1	132R						
									JCL	PEPPI	ERMIN	Т						
									AGS THE GENERAL									
AUT(AUTO CAMBRIDGE 298C ET								AUTO REBECA 292S									
	AUTO BETTE 266Y								LHU	J HAU	JL 135	U						
	AUTO BETTE 266Y LH U HAUL 135U WLR UGLY BETTY 432U																	

P.E. 12.11.18 to 8.09.19 to ELCX Ethan 718E (LFM 2135456) (HP/B 25%)

This one is sure to produce offspring that can grow and perform. We admire everything that this female brings to the table. We are confident she has so much future ahead of her with her commanding, stylish presence. HWCB Miss Cambridge 298E is homozygous polled. She ranks in the top 10% for weaning weight and yearling weight. Her dam, AUTO Cambridge 298C ET is a daughter of AUTO Cruze 132X.

Lim-Flex (75) Cow HP / DB LFF 2135070 04.08.17 ELCX 735E **ELCX** Ebate 735E E1 DOC 11 50 2.7 95 73 20 112 25 12 >95 0.17 >95 14 20 12 50 1.04 -0.57 4 -0.13 51.95 5 80 27 45 %Rank 10 80 60 WULFS XCLUSIVE 2458X WZRK PRIMESTAR 861P **SYES BEST BUY 316B** WULFS MISSIVE 2258M MISS SYES LINEBACKER 317S **OKLF LINEBACKER 341L** MISS SYES R JUST 318P BC 7022 RAVEN 7965 B C MARATHON 7022 WLR COCOA PUFF O C C BLACKBIRD 796F MAGS TABU JCL LODESTAR 27L

MAGS PHANTOMS PRIZE

MAGS Zodiac DAUGHTERS P.E. 11.29.18 to 2.18.19 to ELCX Campfire 508C (LFM



Sire of Lots 41 - 43, MAGS Zodiac,

Lim-	Flex	(56) (Cow	HP	/ DE	3	EL	CX 1	60E	Ll	FF 215	5792	09.	03.17
Ell	CX	Es	(GM	16	OE							42		
EPD %Rank	CED 9 80	BW 3.5 >95	WW 78 10	YW 126 10	MA 20 75	CEM 4 90	SC 1.1 30	ST 9 80	DOC 10 75	CW 41 10	RE 0.69 65	YG -0.23 80	MS 0.1 35	\$MTI 59.17 20
MAG	S ZO	DIAC MA	IGS W I IGS X/ MIDI	ANTH					MAC DHV BOH	GS ST /O DI HI RH	RAWB EUCE ONDA	132R	ION	F161
MAG	S UN	LACI			HEN	855M			BR F MAC	ROYAI GS JUI		7036-1		LIUI

P.E. 12.11.18 to 8.09.19 to ELCX Ethan 718E (LFM 2135456)

2095839) (P/HB 50%): P.E. 3.01.19 to 8.09.19 to ELCX Ethan

ELCX Ebate 735E ET is homozygous polled and double black.

She is out of SYES Best Buy 316B and from the great WLR Cocoa

Puff female. Best Buy is a bull that sires offspring that come with

all the characteristics to be sound, functional cattle. This female is

flawless in her structure, deep in her center body and flexible off

718E (LFM 2135456) (HP/B 25%)

both ends of her skeleton.

(HP/B 25%) Here is a female that you won't want to look past. She is packed full of volume and thickness and she's great on her feet and legs. When this one is walking away from you, you'll admire how square she tracks. ELCX Eskew 160E is homozygous polled and double black. Her dam, MAGS Unlace is a BR Midland daughter. This female ranks in the top 10% of the breed for weaning weight and yearling weight.



A Registerd Seedstock Supplier ... Built on Faith, Backed with Integrity.

Lim-Flex (45) Cow HP / HB ELCX 291E LFF 2155790 10.02.17 Fnchantress 9 \$MTI DOC CW YG MS EPD 67 40 111 25 28 5 0.8 65 9 80 12 50 39 15 0.67 70 -0.20 85 0.19 59.04 6 60 %Rank 20 20 MAGS WINSTON BT CROSSOVER 758N MAGS ZODIAC MAGS STRAWBERRY MAGS XANTHOUS DHVO DEUCE 132R BOHI RHONDA 314R G A R PREDESTINED B/R NEW DESIGN 036 **TW BELLA 2919Y** G A R EXT 4206 EXLR SUGAR 154R EXLR RIGHT ON TIME 106J EXLR SUGAR N012

P.E. 12.11.18 to 8.09.19 to ELCX Ethan 718E (LFM 2135456) (HP/B 25%)

When we think of maternal greats, this is one that often comes to mind. This is a phenomenal opportunity to tap into a proven genetic base of excellence. We admire how powerfully constructed this female is and her fleshing ability. ELCX Enchantress 291E is homozygous black and homozygous polled. She ranks in the top 5% for milk. Her dam is a GAR Predestined daughter, TW Bella 2919Y.

PBRS Add It Up DAUGHTERS





Dam of Lot 46, MAGS Sarafina

P.E. 11.23.18 to 2.05.19 to Riverstone Exodus (CPM 4088530) (H/H PB); P.E. 3.20.19 to 8.15.19 to ELCX Benchwarmer 363D (LFM 2059017) (H/H 25%)

This female has got the look and cow power to hang with the best of them. She's so long bodied, soggy in her design and beautifully structured. We admire her front one third and her elegant presence. ELCX Emile 10E is double black and double polled. She is out of a WULFS Titus 2149T daughter, PBRS10X.

Lim-Flex					В	EL	СХ	10E	L	FF 214	15163	01.	12.17
ELCX	Em	mie	9 1 (JE							44		
CED EPD 10 %Rank 65	BW 2.3 90	WW 63 60	YW 96 65	MA 21 65	CEM 6 60	SC -	ST 7 95	DOC 10 75	CW 18 75	RE 0.64 75	YG -0.37 40	MS 0.03 45	\$MTI 53.21 50
PBRS ADI	DITU	RS MII 1 p 312 RS Y N	OA					MAC SPR	GS UN NG C	RKS U	SAL TI RLACH	HER 3	
PBRS10X		ILFS T MEAC	1100	~ 1 10	T 0A D50)		WU WU HO	LFS R LFS M MEAC	EALTC IEADC RES P	INA C DR 150 DW GR LATIN	3R ASS 2 UM 7	149M

P.E. 11.23.18 to 2.05.19 to Riverstone Exodus (CPM 4088530) (H/H PB); P.E. 3.20.19 to 8.15.19 to ELCX Benchwarmer 363D (LFM 2059017) (H/H 25%)

Here is a double black, double polled PBRS Add It Up daughter, ELCX Demi 69D. If you're kind of cattle are good fronted, attractive patterned and sound structured, this impressive female deserves your full attention. She is super attractive in her lines and capacious through her center body. This is the type of female to build your herd around!

% Limousin	· ´		DB	EI	.CX (69D	NΣ	KF 214	¹⁸⁵³⁵ 45	10.	26.16
EPD 10 (3W WW 0.6 47 40 >95	72	18	EM SC 5 0.71 70 45	ST 1 >95	DOC 6 955	CW 13 65	RE 0.5 >95	YG -0.36 75	MS -0.03 30	\$MTI 46.09 50
PBRS ADD	PBRS Y N	OA Ot me	E 165Y	-		MAC SPRI CAR	NG CF ROUS	IVERS RKS U SELS P	SAL TIN RLACH INA CO	HER 3	
DFLC HBPC	WHO MA C 6P DFLC BP		HO 41	IF ICM		LSC WUI		GLOR	Y 411C N 4421		

P.E. 12.11.18 to 8.09.19 to ELCX Ethan 718E (LFM 2135456) (HP/B 25%)

Here is a daughter of JNHS Blaze 320B. In our minds, this is what females should look like. We really admire her overall capacity, eye appeal and flexibility on the move. She is super attractive from any angle, but when she stops on the profile, you're sure to fall in love. LLR Queen Bee 131G is double black.

% Limous	`	·					CX 1	49E	N	XF 216	39517	04.	30.17
ELCX	Eqi	uali	Zec]/	I YE						48		
CED EPD 10 %Rank 60	BW 1.5 65	WW 59 70	YW 87 75	MA 25 20	CEM 6 50	SC 0.71 45	ST 5 >95	DOC 11 65	CW 19 45	RE 0.69 85	YG -0.49 60	MS -0.17 40	\$MTI 45.57 50
PBRS AD	D IT PB EX RAFI	RS Y N LR EX(OT M	E 16	5Y E 251L			MAC SPRI CAR EXLI EXLI EXLI	GS UN NG CI Rous R Poi R 1991 R Dai	RKS U Sels P Led F H Kota :	SAL TI NLAC INA C RESOL	HER 3 OLAC VE 17	A

TW Fire N Ice DAUGHTERS



P.E. 1.19.19 to 6.01.19 to ELCX Caesar 331C (LFM 2082808) (P/HB 56%)

If you're looking for sheer cow power- here is your female. This female has impressed us since day one. She's big bodied, expressively muscled and terrific in her structure. ELCX Denim 203D is double black and double polled. She is a daughter of the great TW Fire N Ice and this female's dam is a KYLD Daytona 730T daughter, JLWM 203Z.

Lim-Flex	` ´						CX	32D	L	FF 211	0887	05.	12.16
ELCX	Ur	ean	100	at	JZI	J					48		
CED EPD 11 %Rank 50	BW 1.8 80	WW 67 40	YW 106 40	MA 26 15	CEM 6 60	SC 0.68 85	ST 8 85	DOC 15 20	CW 17 80	RE 0.68 65	YG -0.38 40	MS 0.0 55	\$MTI 53.60 50
TW FIRE	N' IC)HI TI E Ags ui						CAR LH I	ROUS	SELS P	GENE INA CO ER 338	OLAI	
ELCX MA	XED	UTO W OUT 3 801W		OWE	R 1602	X		G A AUT TOP	R PRE O RE LINE	EDEST BECA E 0517	INED	2R	

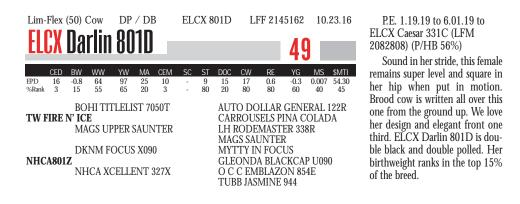
P.E. 11.27.18 to 6.01.19 to ELCX Caesar 331C (LFM 2082808) (P/HB 56%)

Looking for a sure-fire female that's packed full of genetic excellence and style? This female is sure to stop you in your tracks when you set foot in her pen. She is near perfect in her makeup and is so functional from every aspect. ELCX Dreamboat 32D is double polled and double black. This female ranks in the top 15% of the breed for milk. Her dam is ELCX Maxed Out 32B.





Sire of Lots 47 - 52, TW Fire N Ice



Lim-Flex (37) Cow	HP / D	θB	EL	CX 8	07D	Ll	FF 216	69655	12.	17.16
ELCX Dark I	ady 8.	3071]					50		
CED BW WW EPD 13 0.2 56 %Rank 20 30 90	YW MA 86 26 90 15	8	SC -	ST 6 >95	DOC 15 20	CW 21 65	RE 0.78 45	YG -0.29 65	MS 0.24 15	\$MTI 58.08 25
TW FIRE N' ICE MAGS U BASIN FI EXAR FOREVER LAI	TLELIST 7 PPER SAU Ranchis:)Y 82079 Drever L	NTER E P142	63		CAR LH I MAC C A BASI EXA	ROUS RODE GS SAU FUTU IN CH R NE	SELS P IMAST UNTE JRE DI HLOE 8 W LOC	RECT	OLAE BR ION 5 1	DA 5321

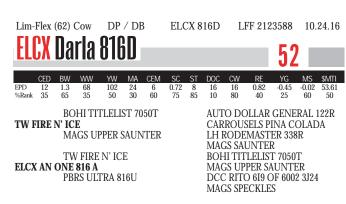
P.E. 11.27.18 to 6.01.19 to ELCX Caesar 331C (LFM 2082808) (P/HB 56%)

Here is a homozygous polled and double black female. She ranks in the top 15% of the breed for marbling and milk. ELCX Dark Lady 807D is out of the EXAR Forever Lady 82079 female. It's hard to find maternal cattle that have such a great number profile. She is massively constructed and is super comfortable in her pasterns. Here's a female that will take your program to the next level.

Lim-Flex (95) Cow HP / DB DPBN 169D LFF 2114421 04.25.16 **ELCX** Direct Order 169D CED BW WW YW MA CEM DOC RF MS \$MTI YG 0.68 65 EPD 15 -0.4 %Rank 10 20 64 55 101 55 24 8 30 20 0.7 75 11 55 14 25 19 75 -0.36 0.03 53.34 45 45 50 BOHI TITLELIST 7050T AUTO DOLLAR GENERAL 122R TW FIRE N' ICE CARROUSELS PINA COLADA MAGS UPPER SAUNTER LH RODEMASTER 338R MAGS SAUNTER JCL LODESTAR 27L HUNTS HI-LITER 245G **PBRS WAY OF LIFE 169W** LOGAN'S CHEERLEADER 280G SEDGWICKS BLACKAP 4364 **R P BUSHWACKER 3 944** SEDGWICKS BLACKCAP 4361

P.E. 12.22.18 to 4.17.19 to PBRS Add It Up (LFM 2041418) (H/H 60%)

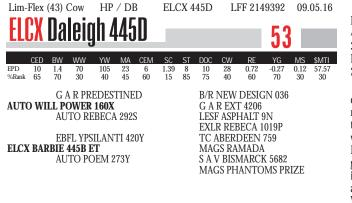
ELCX Direct Order 169D is homozygous polled and double black. We admire the way this one is designed and her overall performance and depth of body. She ranks in the top 20% for birthweight. This female's dam, PBRS Way Of Life 169W is a daughter of JCL Lodestar 27L. Here's a phenomenal opportunity to add superior genetics to your herd.



P.E. 11.23.18 to 2.05.19 to Riverstone Exodus (CPM 4088530) (H/H PB); P.E. 3.20.19 to 8.15.19 to ELCX Benchwarmer 363D (LFM 2059017) (H/H 25%)

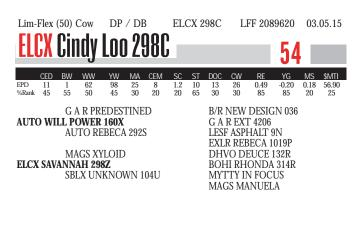
Here is a female that comes from a great line of producers that are proven and known across the country. She's always been a favorite around here and we will continue to have the utmost confidence in her ability to produce some great ones. ELCX Darla 816D is double black and double polled. Her dam is ELCX An One 816A.

AUTO Will Power DAUGHTERS



P.E. 11.23.18 to 2.05.19 to Riverstone Exodus (CPM 4088530) (H/H PB); P.E. 3.20.19 to 8.15.19 to ELCX Benchwarmer 363D (LFM 2059017) (H/H 25%)

We admire this one's soundness of structure, her foot size and softness of pasterns. She is extended through her front one third and we love her level ness of top. ELCX Daleigh 445D is homozygous polled and double black. She is out of ELCX Barbie 445B ET, an EBFL Ypsilanti 420Y daughter. We can't wait to see how this one works in your program because we know she'll be a tremendous asset to any program.



P.E. 11.23.18 to 2.05.19 to Riverstone Exodus (CPM 4088530) (H/H PB); P.E. 3.20.19 to 8.15.19 to ELCX Benchwarmer 363D (LFM 2059017) (H/H 25%)

ELCX Cindy Loo 298C is double black and double polled. This one has diva written all over her! She is sharp- crazy striking on the profile, impressive on the move and she gets better each time we see her. She ranks in the top 20% of the breed for marbling. Her dam, ELCX Savannah 298Z is a MAGS Xyloid daughter. If you're in the market for a female that will hit it out of the park in production- right here she is!

Lim-Flex	(43)	Cow	DP	/ DE	3	ELO	CX 2	201D	Ll	FF 211	0878	02.	15.16
ELCX	Dis	SCO	201	D							55		
CED EPD 11 %Rank 50	BW 1.3 65	WW 59 80	YW 92 80	MA 25 20	CEM 5 80	SC 1.1 30	ST 8 85	DOC 9 85	CW 20 70	RE 0.54 90	YG -0.21 85	MS 0.24 15	\$MTI 58.44 25
AUTO W	ILL PO AU CA DERC	TO RE	160X EBECA ICKY 201Y	2925 ARD	- 902W	1U	G A LESI EXL SCH EXG G A	R EXT F ASPI R REE ILLIN E839 R PRE	F 4206 HALT 9 BECA 1 IG'S TA	019P Allad M175 I INED	EGA		

Lim-Flex (50) Cow DP / DB ELCX 298D LFF 2113835 03.09.16 ELCX Desiree 298D \$MTI RW/ DOC MS 0.53 90 12 -0.1 25 62 65 101 55 25 20 1.2 20 10 65 13 40 30 35 -0.20 0.18 57.03 8 20 %Rank 35 85 20 - 30 G A R PREDESTINED B/R NEW DESIGN 036 **AUTO WILL POWER 160X** G A R EXT 4206 AUTO REBECA 292S LESF ASPHALT 9N EXLR REBECA 1019P MAGS XYLOID DHVO DEUCE 132R ELCX SAVANNAH 298Z BOHI RHONDA 314R SBLX UNKNOWN 104U MYTTY IN FOCUS MAGS MANUELA

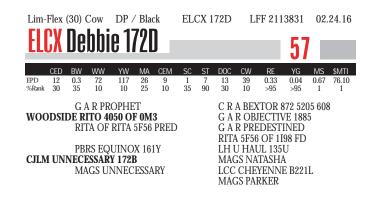
P.E. 11.23.18 to 2.05.19 to Riverstone Exodus (CPM 4088530) (H/H PB); P.E. 3.20.19 to 8.15.19 to ELCX Benchwarmer 363D (LFM 2059017) (H/H 25%)

Here is a female that will knock you over with her overwhelming rib shape and capacious center body. She's so long and level in her spine, flexible on the move and smooth in her shoulder. ELCX Disco 201D is heterozygous black and heterozygous polled. She is a daughter of ELCX Undercover 201Y. Undercover is a CALO Brickyard 902W daughter from the great SBLX Underthecovers 201U female. This female ranks in the top 25% of the breed for marbling.

P.E. 11.23.18 to 2.05.19 to Riverstone Exodus (CPM 4088530) (H/H PB); P.E. 3.20.19 to 8.15.19 to ELCX Benchwarmer 363D (LFM 2059017) (H/H 25%)

This female has always been so appealing to us in so many ways. She's sound from the ground up, big bodied and feminine. ELCX Desiree 298D ranks in the top 20% for her marbling and milk EPDs. Her birthweight ranks in the top 25%. She is double black and double polled. Her dam is the MAGS Xyloid daughter, ELCX Savannah 298Z.

Woodside Rito 4050 DAUGHTERS



P.E. 11.29.18 to 2.18.19 to ELCX Campfire 508C (LFM 2095839) (P/HB 50%); P.E. 3.01.19 to 8.09.19 to ELCX Ethan 718E (LFM 2135456) (HP/B 25%)

This is what soggy middled describes. We love how much rib shape this female has and her length of stride when you watch her move. ELCX Debbie 172D is a chart topper for her weaning and yearling weight EPDs. Her marbling EPD ranks in the top 10% of the breed. This female is double polled. Her dam is CJLM Unnecessary 172B.





Sire of Lots 57 - 59, Woodside Rito 4050 of OM3

P.E. 12.11.18 to 8.09.19 to ELCX Ethan 718E (LFM 2135456) (HP/B 25%)

ELCX Ember 142E is double black and double polled. She is a chart topper when it comes to marbling . Her milk EPD ranks in the top 15% of the breed. Her dam, ELCX Cee 142C is a MAGS Xyloid daughter. Not only does her number profile and pedigree speak for themselves, her look and style is just the cherry on top! She is refined and super elegant in her front one third. This female will produce offspring that are marketable in any arena and that are functional, sound cattle.

Lim-Flex (37) Cow	DP /	~ ~ ~	3	EL	CX 1	42E	L	FF 215	5791	03.	14.17
ELCX Ember	14	2E							58	}	
CED BW VWW EPD 12 0.6 65 %Rank 35 40 50 G A R PRC WOODSIDE RITO 40 RITA OF F MAGS XY. ELCX CEE 142 C JLWM PAN	50 OF Rita 5 Loid	OM 6F56		SC 1.01 40	ST 10 65	G A G A RITA DHV BOH C L 1	R OB R PRI 5F56 /O DI HI RH BURB	RE 0.28 >95 TOR 8 JECTIV EDEST GOF 11 EUCE ONDA ANK NX-M/	VE 188 INED 198 FD 132R 314R	5	\$MTI 71.72 1



P.E. 11.23.18 to 2.05.19 to Riverstone Exodus (CPM 4088530) (H/H PB); P.E. 3.20.19 to 8.15.19 to ELCX Benchwarmer 363D (LFM 2059017) (H/H 25%)

This is a beautiful female that is so long and pretty up through her front end. She's long and level down her top line and can strike a pose anywhere. We really do beleive her best days are ahead of her-she's already got so many terrific pieces to be a standout donor for any cattleman. ELCX Darla 043D is out of an SAV Net Worth 4200 daughter, MINE PLD Net Worth 8043U.

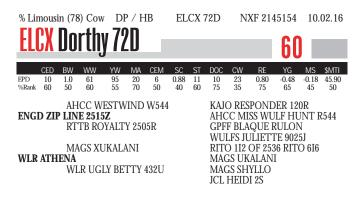
		(25) (21	/ DE	3	ELO	CX 0	43D	Ll	FF 216	69732	12.	20.16
Ell	JX	Da	rla	04 3	SD	4						59		
EPD %Rank	CED 13 20	BW 0.60 40	WW 70 30	YW 117 15	MA 30 2	CEM 9 10	SC -	ST 12 40	DOC 10 75	CW 50 2	RE 0.84 35	YG -0.06 >95	MS 0.57 1	\$MTI 72.75 1
WOO	DSI	DE RI	TO 41	OPHE P26 o i 2 of f	F 024			G A RITO	R OB.) REV	JECTIV /ENUE	872 520 VE 188 E 5M2	5 OF 25	36	
MINI	E PLI	D NE	r woi	T WO RTH 8 D BU	043U	J		S A V S A V CAR	/ 8180 / MAY ROUS) TRAV (2410 SELS N	RITA 5H /ELER Jasda Jball	004 Q		

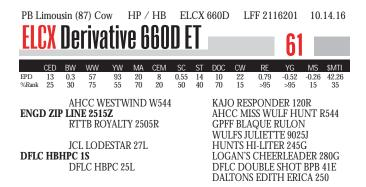


ENGD Zip Line DAUGHTERS

P.E. 11.23.18 to 2.05.19 to Riverstone Exodus (CPM 4088530) (H/H PB); P.E. 3.20.19 to 8.15.19 to ELCX Benchwarmer 363D (LFM 2059017) (H/H 25%)

This female is super feminine through her head and neck and we really admire her tremendous rib shape and extra spring of rib. She represents all the pieces needed to be a big time brood cow. ELCX Dorthy 72D is homozygous black and double polled. Her dam is a MAGS Xukalani daughter, WLR Athena.





P.E. 12.11.18 to 8.09.19 to ELCX Ethan 718E (LFM 2135456) (HP/B 25%)

This one's picture doesn't lie. Her presence in the pasture is surpassed by very few and she captures the attention of anyone that sets foot near her. She is smooth in her lines, deep bodied and has maternal written all over her. We look to this female to excel as a foundation female for any program. ELCX Derivative 660D ET is out of a JCL Lodestar 27L daughter, DFLC HBHPC 1S. She is homozygous black and homozygous polled. Her marbling EPD ranks in the top 15% of the breed. The bottom-line is, this is a donor prospect that would be a valuable asset to any program for many years to come.

		` ´	Cow					CX 6	54D	N	PF 211	16202	10.	05.16
ELI	JX	Da	phr	le t	654	J L	:I					62		
EPD	CED 13	BW 0.3	WW 57	YW 93	MA 20	CEM 8	SC 0.55	ST 13	DOC 10	CW 22	RE 0.79	YG -0.52	MS -0.26	\$MTI 42.29
%Rank	20	30 AH	60 ICC W	35 ESTW	65 'IND	20 W544	40	40	60 KAI(10) RES	>95 PONE	>95)ER 12	5 0R	20
ENG	D ZII	P LIN	E 2513 TB RC	5Z					AHC GPF	C MI F BLA	SS WU QUE F	ILF HURULOI	JNT F N	2544
DFLC	C HB		L LOD 1s	ESTAI	R 27L				HUN	ITS H	JLIETT II-LITH CHEE	ER 245	G	80G
		DF	LC HE	SPC 25	L				DFL	C DO	UBLE S EDIT	SHOT	BPB	41E

P.E. 11.23.18 to 2.05.19 to Riverstone Exodus (CPM 4088530) (H/H PB); P.E. 3.20.19 to 8.15.19 to ELCX Benchwarmer 363D (LFM 2059017) (H/H 25%)

Here is a female that will blow you away with power and femininity. When you watch this one move, you'll be even more impressed. She's super flexible in her pasterns and strides with such confidence. ELCX Daphne 654D ET is homozygous black and homozygous polled. She ranks in the top 5% of the breed for marbling. She is out of the ENGD Zip Line 2515Z bull.



Lim-Flex	· /			/H	-	ELC	CX 1	52D	L	FF 214	15168	11.	04.16
ELCX	De	ligr	1 15	20	4						63	3	
EPD 10 %Rank 65 ENGD ZI	P LIN RT LH DU GO	TB RC	5 Z Dyalt Emas' See M	Y 250 FER : E 15 /	95R 338R 2		ST 12 40	AHC GPF WUI JCL VER G A	CC MI F BLA LFS JU LODI MILI(R PRI	SS WU QUE I JLIET STAR	BLACK INED	JNT F N 5J	

PE. 11.23.18 to 2.05.19 to Riverstone Exodus (CPM 4088530) (H/H PB); P.E. 3.20.19 to 8.15.19 to ELCX Benchwarmer 363D (LFM 2059017) (H/H 25%)

This female will impress you come sale day. She's super sound in her structure, soft footed and is fluid on the move. When you analyze this one from the ground up, you'll understand her worth. She is strong down her top line and square out of her hip. This female is homozygous black and double polled. ELCX Delign 152D is out of an LH Rodemaster daughter, MCBN You Gotta See Me. PB Limousin (87) Cow HP / HB ELCX 656D NPF 2116203 10.05.16 **ELCX** Designer 656D ET CFD BW YW МΔ DOC CW RF YG MS \$MTI -0.52 >95 EPD 0.3 30 0.79 >95 $\begin{array}{ccc} -0.26 & 42.26 \\ 15 & 35 \end{array}$ EPD 13 %Rank 25 10 70 22 15 57 75 93 55 20 70 0.55 50 14 40 AHCC WESTWIND W544 KAJO RESPONDER 120R **ENGD ZIP LINE 2515Z** AHCC MISS WULF HUNT R544 **RTTB ROYALTY 2505R** GPFF BLAQUE RULON WULFS JULIETTE 9025J JCL LODESTAR 27L HUNTS HI-LITER 245G **DFLC HBHPC 1S** LOGAN'S CHEERLEADER 280G DFLC HBPC 25L DFLC DOUBLE SHOT BPB 41E DALTONS EDITH ERICA 250

P.E. 11.23.18 to 2.05.19 to Riverstone Exodus (CPM 4088530) (H/H PB); P.E. 3.20.19 to 8.15.19 to ELCX Benchwarmer 363D (LFM 2059017) (H/H 25%)

ELCX Desinger 656D ET is one that will capture your attention as soon as you open the gate. She's well made and has it all stacked in her favor. She stems from a proven pedigree and she's great in her phenotype. Her dam, DFLC HBHPC 1S is a JCL Lodestar 27L daughter. This female ranks in the top 15% of the breed for marbling and is homozygous black and homozygous polled.

Fall Bred Females

Lim-Flex (43) Cow HP / HB CJLM 400D LFF 2136005 09.01.16 <mark>CJLM</mark> Nina 400D E1 \$MTI YG 0.58 85 0.06 40 124 10 15 >95 -0.17 90 58.42 25 10 65 2.1 85 82 4 6 60 1.8 2 12 40 14 25 36 20 **CONNEALY CONSENSUS 7229** CONNEALY CONSENSUS MAGS ALI BLUE LILLY OF CONANGA 16 MAGS YOKO DHVO DEUCE 132R EXLR LADY 5112N S A V BISMARCK 5682 G A R GRID MAKER DVFC NINA 402Y S A V ABIGALE 0451 DVFC NINA 145N **DVFC WARDEN 233K** EXLR LUVLY 081F

P.E. 11.23.18 to 2.05.19 to Riverstone Exodus (CPM 4088530) (H/H PB); P.E. 3.20.19 to 8.15.19 to ELCX Benchwarmer 363D (LFM 2059017) (H/H 25%)

CJLM Nina 400D ET is homozygous black and homozygous polled. If you're searching for a female to turn a program's numbers around- this is your answer. She ranks in the top 4% of the breed for weaning weight and the top 10% for yearling weight. This female is a particularly well designed fall bred that has a world of promise up ahead. She is out of MAGS Ali and from an SAV Bismarck 5682 daughter, DVFC Nina 402Y.

Lim-		`_´-	-	HP	/ DI	3	OC	CC 4	423D	L	FF 212	2473	09.	02.16
UĽ	ĽĽ	42	30									66		
EPD %Rank	CED 11 50	BW 1.7 75	WW 74 15	YW 114 20	MA 20 75	CEM 6 60	SC 0.8 65	ST 11 55	DOC 13 40	CW 26 45	RE 0.71 60	YG -0.26 75	MS 0.8 35	\$MTI 57.52 30
		TN TN DRI	ICK H FECT (ICK L/ ICK B/ N 4237 LR RE	031A A VED Alan(A 909 CER	9Y 173U			HSF DHV EXLI BASI EXLI BR N	WALI /O DI R LA V N FR R DU /IIDL/	CHESS	AME 132R 1002P ISE P1 5528P	42	

P.E. 11.23.18 to 2.05.19 to Riverstone Exodus (CPM 4088530) (H/H PB); P.E. 3.20.19 to 8.15.19 to ELCX Benchwarmer 363D (LFM 2059017) (H/H 25%)

This is a female to really study in terms of production and efficiency. We've always been impressed with her look and functionality. OCCC 423D is homozygous polled and double black. She is ranked in the top 15% of the breed for weaning weight. Her sire is the proven TMCK Architect 031A. This female's dam, AUTO Madrin 423Z is a TMCK Balancer 173U daughter. Genetic excellence is the name of the game with this one.



P.E. 11.23.18 to 2.05.19 to Riverstone Exodus (CPM 4088530) (H/H PB); P.E. 3.20.19 to 8.15.19 to ELCX Benchwarmer 363D (LFM 2059017) (H/H 25%)

If you're looking for a beautiful, red female here she is. Complete in her design and flawless on the move, we are confident in this female's ability to make great ones. ELCX Dreamweaver 672D ET ranks in the top 15% of the breed for milk. She is a daughter of AUTO Lucky Strike 118B. Her dam is SBLX Unknown 104U, a MYTTY In Focus daughter and from the great MAGS Manuela female. This female is double polled. This cow power in this female's pedigree is what we have such confidence in. She offers tremendous potential from so many different aspects, but it's her look and pedigree that makes her so valuable.

Lim-Flex (60) Cow		ELCX 672D	LFF 2120337	12.29.16
ELCX Drean	nweaver	672D ET	67	
MYTTY I SBLX UNKNOWN 10	KE 118B JCKIE 246W IN FOCUS	1.15 7 12 30 95 50 BASI EXLF WLR TYEJ S A F MYT	CW RE YG 26 0.65 -0.30 45 70 60 N FRANCHISE P14 R DUCHESS 7129R DIRECT HIT D B SERENITY FOCUS OF E R TY COUNTESS 90 R LIMITED EDITIO	6

Lim-l	Flex	(50) (Cow	HP	/ HE	3	HW	CB	308E	L	FF 213	39700	10.	03.17
HW	I PI	? F i	len	a 31	NQI	[]]	[_				_	0		
	U	JL	UII	u u	JUI							J	5	
EPD %Rank	CED 12 35	BW 1.1 60	WW 68 35	YW 105 40	MA 25 20	CEM 7 35	SC 0.84 65	ST 10 65	DOC 11 65	CW 28 40	RE 0.82 40	YG -0.32 55	MS -0.02 60	\$MTI 52.34 60
ELCX	BUI	AU	PROC TO PC	DEM 2	B ET 73Y	· •			MAC S A V MAC	GS RA / BISN GS PH	ANTC	K 5682 MS PF	RIZE	
ELCX	AER	RIELA	308A	INST(HRIST		39R			MAC EXA	GS ST R NE	RAWB W DES	2 758N Erry Sign 3 (853N	903	

P.E. 12.11.18 to 8.09.19 to ELCX Ethan 718E (LFM 2135456) (HP/B 25%)

We love how super soft-middled, sound structured and powerfully built this female is. She is sure to be a tremendous maternal influence in any herd. HWCB Elena 308E ET is homozygous black and homozygous polled. She ranks in the top 20% of the breed for milk. Her sire is ELCX Bullet Proof 438B ET. This female's dam is ELCX Aeriela 308A is a daughter of MAGS Winston.

Lim-Flex (71) Cow			EL	.CX	48E	LI	FF 217	0152	04.	20.17
ELCX Elite	Day 4	3 0-						69		
CED BW WW EPD 9 2 63 %Rank 80 85 60	3 97	MA CEM 24 6 30 60	SC -	ST 11 55	DOC 12 50	CW 20 70	RE 0.76 50	YG -0.43 25	MS -0.19 90	\$MTI 45.66 90
ELCX DRAFT DAY ELCX WLR Y WLR CALYPSO	IDEAL 420	-	X		BOH NDE AA 5 MAC L7 T WUI	II RH 2D EX 295 II 3S WI IPSY 7 LFS U	DEAL 1 GGLEI 759T RBAN	314R ED 2U 164 FC	A BOY 2	149U

P.E. 11.29.18 to 2.18.19 to ELCX Campfire 508C (LFM 2095839) (P/HB 50%); P.E. 3.01.19 to 8.09.19 to ELCX Ethan 718E (LFM 2135456) (HP/B 25%)

ELCX Elite Day 48E is a double polled, double black daughter of ELCX Draft Day 395B. Her dam is WLR Calypso, a WLR Tainted Love 746X daughter. This one is moderate. functional and attractive profiling. ELCX Elite Day is strong topped, deep bodied and great on her feet and legs. We have full confidence in this one's maternal ability and can't wait to see what's in her future.

P.E. 12.11.18 to 8.09.19 to ELCX Ethan 718E (LFM 2135456) (HP/B 25%)

NPF 2140544 10.007.17

COLE WULF HUNT

STKO ENDEVOR 9184J

MS \$MTI

Check out the potential in this female! CRCK Miss Xcellent 047E is a double black double polled daughter of ELCX Saga 29 414B. Her dam is WBBK Xcellent 047X. When we analyze this female, there's so many functional traits that keeps her at the top of any group for us. She's freaky flexible in motion and we love her swooping center body. She's soggy made and has the look of a great donor prospect.

PB Limousin (100) Cow DP / DB WNVU 786E NPF 2140539 11.08.17

WN	IVI	J 7{	36E									70		
EPD %Rank	CED 9 65	BW 1.9 70	WW 55 85	YW 85 75	MA 25 15	CEM 6 50	SC 0.03 95	ST 6 95	DOC 11 65	CW 5 85	RE 0.83 >95	YG -0.61 85	MS -0.3 20	\$MTI 40.87 45
WIN	VUE	MAI	MAIN N Stay ICK H	218		-	E 2X		EXL EXL	R 231 R NAT	J ГIVE 7	AKOT 133N COOF		-
WIN	VUE	BLAC	IGS SA Q Rit a ICK Bi	482F	S ET		U		MAC LEW	GS FR S RI	UITFU LIAN 3	JERAT IL 487N 84R UE RI	Л	

P.E.	12.11.18	to	8.09	.19	to
ELCX	Ethan	71	8E	(LF	M
213545	6) (HP/B 2	25%	5)		

Here is a female that has a pretty unique pedigree that you can use so many different ways. WNVU 786E is a daughter of Win Vue Main Stay 218. Her marbling EPD ranks in the top 3% of the breed. This female's dam is Win Vue Blag Rita 482B ET is a MAGS Sasquatch daughter. We love the way she balances up on the profile and how she hits you as she's walking away from you. She stands on such a great structure and we're confident in her ability to remain functional for many years in the future.

DOC CW RF CED BW YW EPD 9 %Rank 65 2.3 80 69 20 104 15 25 >95 0.79 10 25 75 14 40 20 25 1.05 60 $\begin{array}{rrrr} -0.63 & -0.36 & 43.05 \\ 80 & 35 & 30 \end{array}$ 5 65 DHVO DEUCE 132R GPFF BLAQUE RULON ELCX SAGA 414B AMY JO DHAN 20L DFLC HBHPC 1S JCL LODESTAR 27L DFLC HBPC 25L WULFS REALTOR 1503R HUNT MR JOCK 44J WBBK XCELLENT 047X WULFS LENA 1503L

PB Limousin (93) Cow DP / DB CRCK 047E

WBBK ENDEVOR 3009N

Lim-Flex (56) Cow -- / --JWBT 01E LFF 2118919 01.09.17 DOC YG MS \$MTI 0.79 75 18 75 0.50 90 -0.25 75 $\begin{array}{ccc} 0.06 & 51.44 \\ 40 & 65 \end{array}$ EPD 11 %Rank 50 25 20 12 40 12 50 1.2 60 57 85 87 90 6 60 MAGS XYLOID DHVO DEUCE 132R **ELCX REMINGTON 270Z** BOHI RHONDA 314R AUTO DOLLAR GENERAL 122R MAGS TAMRA HA PATSY 1121 CALO BRICKYARD 902W SCHILLING'S TALLADEGA ELCX AALIYAH 453 A EXG E839 1407 M175 LS MAGS SKYLINE EXAR NEW DESIGN 2997 MAGS MAJOR XPOSE 172M

A.I. 2.18.19 to ELCX Remington 270Z

This is an extraordinary female owned by Jensen Barwick, Seven Springs, NC. Her pedigree will speak for itself-JWBT Roxy 01E is out of ELCX Remington 270Z. Her dam, ELCX Aaliyah 453A is a CALO Brickyard 902W daughter. This female ranks in the top 20% of the breed for milk. When you see this female, you'll immediately know her worth. She's got a great look and she moves with such flexibility. This is a female you'll want in your pastures when calving season comes around because she'll sure paint a pretty picture as a momma.

Owned by Jensen Barwick, Seven Springs, NC 28578-9718

Fall Bred Mature Cows

A.I. 12.15.18 to AUTO Direct Drive 107D (NPM 2110676) (H/H PB); P.E. 12.15.18 to 5.14.19 to AGRI Chairman 1C (LFM 2092429) HP/B 75%)

This female is an absolute freight train of a cow. She is one that we are confident will take any program to the next level. We've always been a fan of her huge, soggy middle and the way she strides so elegantly on the move. Here is a homozygous polled, homozygous black daughter of EXAR Denver 2002B. This female ranks in the top 10% of the breed for marbling and birthweight. She also ranks in the top 20% for her milk and yearling weight EPDs. HBRL Bashful 451B is from a RUNL Stetson 850S daughter, HBRL Zavvi 253Z.

Lim-Flex (80) Cow	HP / HB	HBRL 4	51B L	FF 2057	7353	08.	12.14
HBRL Bash [®]	ful 451B				73		
CED BW WW EPD 15 -1.4 68 %Rank 5 10 25	YW MA CEM 108 27 11 20 20 2	SC ST 1.11 16 25 10	DOC CW 12 32 40 15	RE 0.71 50	YG -0.22 85	MS 0.32 10	\$MTI 64.16 5
EXAR UP EXAR DENVER 2002I EXAR RO RUNL ST HBRL ZAVVI 253Z	SHOT 0562B	23 10	40 15 SITZ UPW EXAR BAH EXAR 263 BR ROYAI JCL LODH RUNL 72 MAGS SAY LVLS1741	VARD 3 RBARA C L LASS ESTAR 2 L VAGE	07R T020 19-132		5

P.E. 12.22.18 to 4.17.19 to PBRS Add It Up 3120A (LFM 2041418) (H/H 60%)

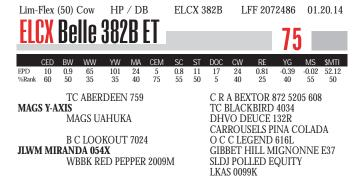
ELCX Destination 039D is a double polled daughter of Black Jacks 7229 255. As many cattleman know, there are a few females that just catch your eye each time you walk to through the pasture. This is one of those females. She comes by her maternal look naturally, but get her on the move and you'll see why so many admire her. ELCX Destination should be your 'destination' for producing cattle that are stylish and packed full of power.

		` '	Cow						39D	L	FF 211	4151	05.	23.16
ELI	CX	De	stir	ıati	ON	03	90					74		
EPD %Rank	CED 7 95	BW 0.5 40	WW 67 40	YW 103 45	MA 21 65	CEM 1 >95	SC -	ST 14 20	DOC 0 >95	CW 20 70	RE 0.64 75	YG -0.31 60	MS 0.10 35	\$MTI 56.45 35
EPD 7 0.5 67 103 21 1 - 14 0 20 0.64												CONA	NGA	16
RRD	C 303	39 A	DC 15		ER 6	36U			OKL GV 1 GV 0	F LIN MISS I	EBAC LODES KIE 206	KER 34 STAR 6	41L	

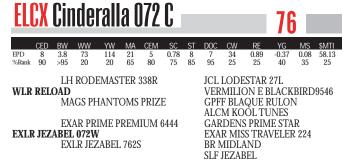


P.E. 12.15.18 to 6.01.19 to ELCX Caesar 331C (LFM 2082808) (P/HB 56%)

It's hard to find a female this powerful and feminine these days, but here is a total powerhouse of a cow. We absolutely love her look, build and maternal ability. She is great on her feet and legs, smooth shouldered and is super elegant in her lines. ELCX Belle 382B ET is a homozygous polled, heterozygous black daughter of MAGS Y Axis. Her dam, JLWM Miranda 054X is a BC Lookout 7024 daughter.



Lim-Flex (50) Cow DP / DB ELCX 072C LFF 2089618 02.10.15

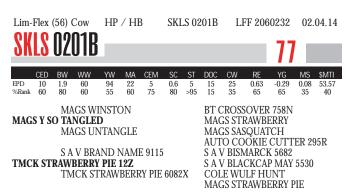


P.E. 11.29.18 to 6.01.19 to ELCX Campfire 508C (LFM 2095839) (P/HB 50%)

You are going to love this brood cow. ELCX Cinderella 072C is a double black, double polled daughter of WLR Reload. She ranks in the top 20% of the breed for weaning and yearling weight EPDs. This female's dam, EXLR Jezabel 072W is an EXAR Prime Premium 6444 daughter. We love how sound made this one is- she's big boned and crazy appealing in her design. She's deep bodied and full of functional potential.



Sire of Lot 76, WLR Reload



P.E. 11.29.18 to 6.01.19 to ELCX Campfire 508C (LFM 2095839) (P/HB 50%)

This female is homozygous black and homozygous polled. LVLS 201B is a daughter of MAGS Y So Tangled. Her dam is TMCK Strawberry Pie 12Z, an SAV Brand Name 9115 daughter. She's long-sided, clean fronted and we really admire her substance of bone and soggy build.





Lim-Flex (62) Cow DP / Red ELCX 414B LFF 2075070 11.29.14



P.E. 12.05.18 to 4.01.19 to VL Daytona 603D (NPM 2105057) (H/H PB)

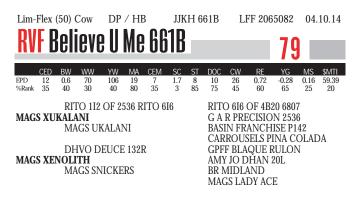
Here is a red, double polled female out of WLR Reload. This one has been a great producing female that is an eye catcher of a brood cow. We beleive she's a significant producer that has many more years of tremendous production in her. ELCX Red Baron 414B is out of the Meado-West Pashima X414P female. You won't be surprised when you see how great this female is in her angles and what strength and shape she possess.



Fall Bred Mature Cows

P.E. 11.27.18 to 6.01.19 to ELCX Caesar 331C (LFM 2082808) (P/HB 56%)

If you're in the market for cow power, take a strong look at this one. This female is built to near perfection. We admire her strong, level top, depth of body and total mass. She's elegant in her front one third and is super feminine in her design. RVF Beleive U Me 661B is a homozygous black, heterozygous polled daughter of MAGS Xukalani. She ranks in the top 25% of the breed for marbling. This female's dam is an impressive DHVO Deuce 132R daughter, MAGS Xenolith.





P.E. 2.05.19 to 6.15.19 to KBCX Muskateer (AAA 18207215) (Angus)

This one will knock you over with sheer power and mass. We can't say enough about this female. She is so soggy in her design, huge bodied and flawless on the move. Here is a homozygous polled daughter of AUTO Will Power 160X. ELCX Sweet Tea 333A ranks in the top 10% of the breed for marbling. Her dam, ELCX Poptart is a MAGS Winston daughter.

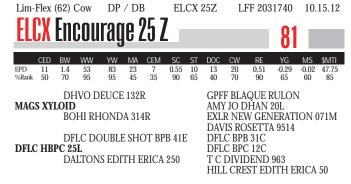
Owned by Kendall Brothers, Magnolia, NC

	HP / -	-	ELO	CX 3	333A	LI	FF 205	57584	12.	20.13
ELCX Sweet	Tea	333	A					80		
CED BW WW EPD 11 0.3 61 %Rank 45 35 55	YW MA 99 24 45 40	CEM 6 55	SC 0.68 80	ST 6 95	DOC 10 65	CW 29 25	RE 0.51 85	YG -0.17 90	MS 0.28 10	\$MTI 60.12 15
G A R PRE AUTO WILL POWER AUTO RE MAGS WI ELCX POPTART GPFX BLA	160X BECA 29 NSTON	2S			G A LESH EXLI BT C MAC	R EXT F ASPI R REE CROSS GS STI	F 4206 HALT 9 ECA 1 SOVER RAWB	019P 2 758N		

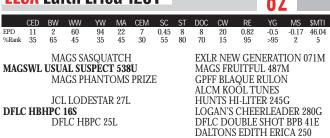


P.E. 11.27.18 to 6.01.19 to ELCX Caesar 331C (LFM 2082808) (P/HB 56%)

Talk about cow power! ELCX Encourage 25Z is a double black, double polled daughter of the trusted and proven MAGS Xyloid. This is a female that won't disappoint you when you lay eyes on her. She is full of power, mass and has such an elegant look about her. We admire how true strided and soft in her pasterns she is. If you're in the market for a female to take it up a notch in your program, here's the one for you!



PB Limousin (87) Cow HP / Black ELCX 128Y NPF 1998565 01.24.11 **ELCX** Edith Erica 128Y




A.I. 1.30.19 ELCX Kings Landing 599D (NXM 2102783) (H/H 81%); P.E. 2.06.19 to 6.01.19 to ELCX Caesar 331C (LFM 2082808) (P/HB 56%)

When we think of the ideal brood cow- this is immediately who comes to mind. This female has always been a looker, but she's impressed us with her maternal build and neatness of lines. ELCX Edith Erica 128Y is homozygous polled and ranks in the top 2% for marbling. Her dam, DFLC HBHPC 16S is a JCL Lodestar 27L daughter.



Lim-Flex (50) Cow DP / DB BMAS 3086A LFF 2037339 05.01.13 <mark>NG CRKS</mark> Ta Da 3086A CED BW WW YW MA CEM SC ST DOC CW PF YG MS \$MTI EPD 11 0.7 45 45 76 4 123 18 3 85 7 35 1.02 8 35 80 14 20 49 1 1.01 -0.33 0.01 56.28 %Rank 35 10 55 50 TWIN VALLEY PRECISIONE161 **BR MIDLAND EXAR SUNDANCE 6216** BR ROYAL LASS 7036-19 WK PRINCESS 1194 BON VIEW NEW DESIGN 1407 WK PRINCESS 8401 WULFS LEVERAGE 9285L COLE WULF HUNT SPRNG CRKS TADA 7039T WULFS JUDITH 9285J SPRING CREEKS 959J EXLR 066G GUND TAMMY 226A



A.I. 12.03.18 to HBRL GEN-ESIS 404B (LFM2046136) (H/H 50%); P.E. 11.27.18 to 6.01.19 to ELCX Caesar 331C (LFM 2082808) (P/HB 56%)

This is quite the impressively numbered female. She ranks in the top 3% of the breed for yearling weight and the top 4% for weaning weight. If you're looking for a female to flush and make exceptional cattle with, this is your cow. She is designed to produce great ones that are functional and efficient. Her sire is the EXAR Sundance 6216 bull. This female's dam, SPRNG CRKS Tada 7039T is a WULFS Leverage 9285L daughter. She is double black and double polled.

Lim-Flex (50) Cow DP / DB ELCX 071Z LFF 2008566 **ELCX** Zing 071Z CED BW WW YW MA CEM SC ST DOC CW PF EPD 12 1.0 %Rank 30 55 64 40 102 35 27 20 7 35 0.38 9 95 75 11 50 39 10 0.74 45 BT CROSSOVER 758N MAGS WINSTON MAGS STRAWBERRY G A R PREDESTINED

PBRS XCEPTIONAL 071X WLR RENDEZVOUS 050R

03.21.12

YG MS \$MTI -0.23 0.34 63.63 80 10 10 C A FUTURE DIRECTION 5321 BT ROYAL PRIDE 237G EXLR NEW GENERATION 071M MAGS FRUITFUL 487M B/R NEW DESIGN 036 G A R EXT 4206 GPFF BLAQUE RULON KEHG JULIET 10H

P.E. 12.15.18 to 5.14.19 to AGRI Chairman 1C (LFM 2092429) HP/B 75%)

ELCX Zine 071Z ranks in the top 10% of the breed for marbling and the top 20% for milk. She is a MAGS Winston daughter from a GAR Predestined cow, PBRS Xceptional 071X. We appreciate so much about this female. She's got a great number profile and she's got the look of a great one. She has such a desirable build and a great structure. She is feminine through her head and neck and she's super level and square in her hip. She is double black and double polled.

Lim-Flex (37) Cow DP / DB DPBN 120Z LFF 2046387 03.21.12 ELCX Sail Away 120Z CED BW WW YW MA CEM SC ST DOC CW RF YG MS \$MTL FPD 10 60 -0.5 20 26 25 11 50 45 2 0.63 -0.11 0.41 62.84 56 80 91 65 3 95 95 %Rank 65 95 BT CROSSOVER 758N C A FUTURE DIRECTION 5321 MAGS WINSTON BT ROYAL PRIDE 237G EXLR NEW GENERATION 071M MAGS STRAWBERRY MAGS FRUITFUL 487M DEERVALLEYDIRECTION S6118 C A FUTURE DIRECTION 5321 DPBN SARAH 124 X E F RITA 0221 DVFC NELLY 124N MAGS JUMANJI

P.E. 11.27.18 to 6.01.19 to ELCX Caesar 331C

Easy keeping, stout and attractive is how we like to describe this one. She is made just how females should be made. We are proud to offer her unique pedigree and valuable design. This female ranks in the top 3% of the breed for marbling and the top 20% for birthweight. She is a MAGS Winston daughter. DPBN 120Z is double black and double polled. You can take your program in any direction with the versatility of this female.

Int RF

Spring Cow/ Calf Pairs

P.E. 5.09.19 to 8.09.19 to Riverston (CPM 4088530) (H/H PB)

ELCX Dream Girl 669D ET is just that that you make dreams come true with. Th is moderate in her build, but boy can she pr the best of them. When you get this of move, she's flexible and sound. She ranks 10% of the breed for yearling weight and 15% for weaning weight. She is a MAG daughter and from an SAV Pioneer 7301 EBFL San Jose 170X.

This bull calf is one that you'll want come sale day. When we think of an exqui ber profile on an individual- this is it. He topper for marbling, ranks in the top 4% the top 10% for yearling weight and the to the breed for weaning weight. ELCX Gree from a GAR Prophet son, Woodside Rite 0M3. He is homozygous black and homozygous black an polled.

		ion	(10) (1 11	/ 111	·			000		1 ~1~	0102	1	1 1.10
ne Exodus	ELC	X	Dre	ean	1 Gi	rl (369)D	ET				86		
at-she's one Chis female profile with one on the s in the top I in the top GS Zodiac 1 daughter,	EPD %Rank MAGS EBFL		DIAC MA S A JOSE	GS XA V PIO	NTH	OUS R 7301		SC 1.01 35	ST 9 75	MAC DHV BOH SAV SAV GA	S STI /O DI II RH(FINA) / BLA R PRE	RE 0.81 30 GOVER RAWBI EUCE 1 ONDA L ANSY CKBIR CKBIR CDEST	ERRY 132R . 314R WER 0 2D 529 INED		\$MTI 58.88 20
nt to study uisite num- e is a chart % for milk, top 20% of eg 669G is to 4050 of omozygous	ELC) Bull PG (WW 70 20			CEM 8 20	EL(SC 1.11 15	CX 6 ST 10 70	69G DOC 14 30	NX CW 42 3	KM 210 RE 0.39 >95	69717 86 96 0.08 >95	03.	27.19 \$MTI 77.81 1
Jillozygous	WOO ELCX						R	AGS 2	F RI ZOD	TA 5F		ED]	BW: 6	8 lbs.

ELCX 669D

LFF 2120482 12.14.16

Lim-Flex (43) Cow HP / HB

58 75

88 75 23 35

0.8 45

EPD 11 %Rank 45

Int 87

P.E. 5.01.19 to 8.20.19 to ELCX Campfire 508C (LFM 2095839) (P/HB 50%)

This female is one that we've always been a fan of. ELCX Center Fold 567C ET is an RLBH Air Force One daughter and from a powerhouse of a female, SBLX Zane. She is the MAGS Winston daughter of SBLX Underthecovers 201U. She ranks in the top 10% of the breed for marbling and the top 20% for birthweight. This female is heterozygous black and

ELCX Guinness 567G is a double black, double polled son of Riverstone Exodus ET. He ties together such power and mass already in such a young calf. We just love this guy's style and balance and we are so excited to see what is up ahead for him.


Lim-Flex (56) Cow		ELCX 567C	LFF 2095836	12.10.15
CED BW WW EPD 12 -0.3 59 %Rank 30 20 65	YW MA CEM 95 20 7 55 75 35	SC ST DOC 0.75 6 14 65 95 20	CW RE YG 38 0.56 -0.15 10 80 95	MS \$MTI 0.31 60.54 10 15
RLBH AIR FORCE ON EF YAFFA MAGS WI SBLX ZANE	821Y	CFL EXL MAG BT G MAG 2S 201U G A	TRAVELER 004 703 X MOLLYS IMAGE R NEW GENERATI GS ROSE PETAL CROSSOVER 758N GS STRAWBERRY R PREDESTINED IW GINNIE P58G	
% Limousin (78) Cow		ELCX 567G	NXM 2169731	06.01.19

TMCK DURHAM WHEAT 6030X **RIVERSTONE EXODUS ET** HSF YOUR FANTASY BW: 82 lbs. ELCX CENTER FOLD 567C ET RLBH AIR FORCE ONE SBLX ZANE

7 35

0.77 75 -0.39 75 -0.08 35 47.89 40

23 35



Dam of Lot 87, SBLX Zane

Dam of Lot 86, EBFL San Jose 170X

Lim-Flex (50) Cow DP / HB ELCX 367E LFF 2169715 04.30.17 **ELCX** Estella 367E MΔ CEM CW BW/ \۸۸۸/ V/M YG MS \$MTI EPD 12 0.4 %Rank 30 35 59 65 21 50 0.27 >95 -0.11 0.17 54.98 94 55 $\frac{24}{40}$ 8 20 95 20 DHVO DEUCE 132R GPFF BLAQUE RULON MAGS XYLOID AMY JO DHAN 20L BOHI RHONDA 314R EXLR NEW GENERATION 071M DAVIS ROSETTA 9514 MYTTY IN FOCUS S A F FOCUS OF E R **ELCX BEWITCHED 367B** MYTTY COUNTESS 906 SSTO SADIE 6854S JCL LODESTAR 27L THOMAS LUCY ROSE 9509 Lim-Flex (25) Bull DP / HB ELCX 367G LFM 2169718 04.29.19 .<mark>CX</mark> Gordo 367G DOC CW MS \$MTI RF YG BW/ ww EPD 14 -1.2 57 %Rank 15 10 90 7 35 0.36 >95 0.01 >95 0.25 56.26 89 85 26 15 30 35 ELC HINDSIGHT E667 PVF INSIGHT 0129 GAMBLES SHADOE 2080

ELCX ESTELLA 367E MAGS XYLOID MYTTY IN FOCUS

Lim-Flex (62) Cow Polled /		4 074C L	FF 2126658	03.02.15
CED BW WW YW M EPD 10 2.2 67 101 2.2 %Rank 60 85 25 35 60	2 5 0.68	6T DOC CW 8 9 17 60 75 65	RE YG 0.84 -0.52 25 15	MS \$MTI -0.27 44.74 95 90
LH RODEMASTEI WLR RELOAD Mags Phantom Exar titlelist Exlr Miss Darcie 8074y Ahff Miss Darc	IS PRIZE T011	VERMILI GPFF BL ALCM KO BR MIDI	CKCAP R054 I M	I
Lim-Flex (31) Bull DP / I ELCX Gregory 07 CED BW WW YW M EPD %Rank	46	C 074G T DOC CW	LFM 89 Re yg	 Ms \$MTI
ELCX CAMP FIRE 508C ET ELCX CADILLAC 074C	OKSU THE I EBFL SAN JC WLR RELOA EXLR MISS I	DSE 170X	Y	BW:

P.E. 5.09.19 to 8.09.19 to Riverstone Exodus (CPM 4088530) (H/H PB)

Here is a total showstopper of a female. This is one of the best profiling females we've seen in a long time. She is elegant in her lines, soggy in her middle and powerfully muscled. ELCX Estella 367E is a MAGS Xyloid daughter from an MYTTY In Focus female, ELCX Bewitched 367B. She ranks in the top 20% of the breed for marbling. This female is homozygous black and double polled.

Here is one that has so much potential in front of him. We really admire this guy from a production standpoint. He is definitely following in his dam's footstepshe's got such a neatly designed structure and a phenomenal profile. This bull calf is double polled and homozygous black. ELCX Gordo 367G is an ELCX Hindsight E667 son. We are so excited to see what this guy is capable of when he goes into production.

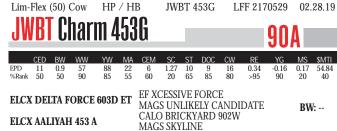
BW: 61 lbs.

ELCX Cadillac 074C is such an impressive daughter of WLR Reload. This female's dam. EXLR Miss Darcie 8074Y is an EXAR Titleist T011 daughter. Where this female truly excels is in her soggy build and maternal design. She is long bodied, flexible off both ends of her skeleton and strides with so much ease. She is double black and her weaning weight ranks in the top 25% of the breed. This is the type of female you can go places with and take your program to the next level.

ELCX Gregory 074G is a double black, double polled son of ELCX Camp Fire 508C ET. This bull calf is one to study on sale day. We are so excited about this bull calf's neatness of lines, depth of body and rugged structure. He has all the pieces to make a great herd sire prospect in the future. Don't pass up the opportunity to have these quality genetics and superior phenotype in your pastures.



Lim-Flex (50) Cow HP / HB ELCX Aaliyah 453 A EPD 11 %Rank 45 1.1 55 80 90 SCHILLING'S TALLADEGA CALO BRICKYARD 902W EXG E839 1407 M175 LS EXAR NEW DESIGN 2997 MAGS SKYLINE MAGS MAJOR XPOSE 172M



ELCX 453A

9 75

8 85

0.84

23 50

5 75

LFF 2048070 09.21.13

YG

0.46 90 -0.28 70

BON VIEW NEW DESIGN 1407

BON VIEW NEW DESIGN 1407

LEACHMAN EVERGREEN 8020

KRVN NASKAR 013N

RCSX RAINY DAY 80R

PAF 4019 6807 E839

EXLR DAKOTA 353G

MAGS GENUINE XPOSE

7 95

MS \$MTI

0.08 51.57

P.E 4.24.19 to 8.20.19 to VL Daytona 603D

ELCX Aaliyah 453A is a CALO Brickvard 902W daughter from the MAGS Skyline female. We just can't say enough about this female. She is super pretty in her pattern, big bodied and flexible off both ends of her skeleton on the move. When this one stops on the profile, she'll take your breath away. She is homozygous black and homozygous polled.

This heifer calf is out of ELCX Delta Force 603D and one that we know has a super bright future ahead of her. She ranks in the top 20% of the breed for marbling. Owned by Jensen Barwick, Seven Springs, NC

% Limousin (80) Cow DP / DB ELCX 210D NXF 2148532 10.26.16 **ELCX** Diann 210D MA CEM DOC CW CED BW WW Y\N/ YG MS \$MTI EPD 10 %Rank 50 0.39 80 0.76 75 1.6 60 54 80 84 70 $\frac{23}{40}$ 6 50 4 >95 9 70 $11 \\ 60$ -0.51 -0.18 44.15 70 35 PBRS MILESTONE 137Y LH U HAUL 135U PBRS ADD IT UP 3120A MAGS UNIVERSAL TIME PBRS Y NOT ME 165Y SPRNG CRKS URLACHER 311U CARROUSELS PINA COLADA EF MAIN STAY 541M AUTO BLACK DAKOTA 129J **GPFX GABRIELLA** EXLR 231J COSC GABRIELLA 444G COLE FIRST DOWN 46D **TUBB STORM BREKEN 299B** % Limousin (77) Cow Polled / Black ELCX 210G NXF 2169726 04.28.19 **ELCX** Glonda 210G CED BW WW YW MA CEM SC ST DOC CW MS \$MTI YG EPD 10 0.6 %Rank 60 40 0.87 40 -0.09 47.84 59 70 16 95 23 35 0.7 85 -0.39 75 90 70 11 65 7 90 35 35 EF XCESSIVE FORCE AGRI CHAIRMAN 1C ET TGBC SWIZZLE 270W BW: 65 lbs. PBRS ADD IT UP 3120A ELCX DIANN 210D GPFX GABRIELLA Lim-Flex (75) Cow DP / DB ELCX 142C LFF 2089622 04 27 15 ELCX Cee 142C BW WW YW MA CFM SC ST DOC CW RF MS \$MTI 1.9 80 60 60 92 65 22 60 0.82 10 15 15 18 60 0.6 -0.38 -0.13 46.63 6 55 %Rank 60 55 65 70 40 75 80 DHVO DEUCE 132R GPFF BLAQUE RULON MAGS XYLOID AMY JO DHAN 20L BOHI RHONDA 314R EXLR NEW GENERATION 071M DAVIS ROSETTA 9514 C L BURBANK MAGS REJUVENATOR JLWM PAM 142Y LH RADIANT 323R JLWM MINX-MAX 4261P EXLR MAXIMUS 610M QUAIL RUN KIMBALL BP Lim-Flex (62) Bull DP / DB ELCX 142G LFM2169719 08.01.19 **CX** Gregg 1426 YG \$MTI

ELCX CAMP FIRE 508C ET ELCX CEE 142 C

94 75 24

30

0.91 10 12 50

55 65

MAGS XYLOID

6 60

10 1.5 61

%Rank 65 70 70

> **OKSU THE PROFIT 3401** EBFL SAN JOSE 170X BW: 72 lbs. JLWM PAM 142Y

0.71 -0.370 55 51.51 65

22 60

P.E. 5.02.19 to 8.20.19 to ELCX Caesar 331C (LFM 2082808) (P/HB 56%)

ELCX Diann 210D is a PBRS Add It Up 3120A daughter that is double black and double polled. Her dam is an EF Main Stay 541M daughter, GPFX Gabriella. We admire the ability of this cow to raise efficient, attractive individuals. She is more moderate in her frame, easy in her condition and so well designed. She is great from any angle and has impressed anyone that lays eyes on her. This female is one that you'll want to put into production in your pastures.

ELCX Glinda 210G is a heifer calf you've got to check out sale day. She has a tremendous build and such a flashy look. This heifer has so much potential in her future. She is a daughter of AGRI Chairman 1C ET, an EF Xcessive Force son. She is packed full of genetic excellence and is sure to follow closely in her mother's footsteps to be a tremendous female.

This brood cow is high qualityshe's stout featured, deep bodied and performance oriented. She is relaxed in her pasterns, long strides and super flexible off both ends of her skeleton. We just love her brood cow look and pattern. ELCX Cee 142C is a MAGS Xyloid daughter. She is double black and double polled.

Here is a bull calf that has herd sire prospect already written all over him. He's got such a great presence and structure that will serve him well in the coming days. ELCX Gregg 142G is an ELCX Camp Fire 508C son. He is double black and double polled.

LFF 2169727 04.15.15 Lim-Flex (50) Cow HP / DB ELCX 836C **ELCX** Charming 836C CED BW WW <u>γ</u>ω ΜΔ CEM SC ST DOC CW PF YG MS \$MTI EPD 12 %Rank 30 0.4 35 105 25 0.88 55 14 20 65 35 25 30 10 65 26 30 $0.66 \\ 60$ -0.31 0.07 55.02 7 35 60 40 35 MAGS WINSTON BT CROSSOVER 758N **ELCX POSTMASTER 208Y** MAGS STRAWBERRY SSTO SADIE 6854S JCL LODESTAR 27L THOMAS LUCY ROSE 9509 LH RODEMASTER 338R JCL LODESTAR 27L MAGS UPPER SAUNTER VERMILION E BLACKBIRD9546 MAGS SAUNTER BR MIDLAND MAGS LADY ACE Lim-Flex (68) Cow HP / DB ELCX 836G LFF 2169730 03.01.19 ELCX Glory Girl 836G CED BW WW YW MΔ CEM SC ST DOC CW MS \$MTI EPD 12 %Rank 35 0.7 45 -0.18 46.34 64 55 0.88 65 12 40 15 20 0.73 55 -0.4120 75 22 60 98 60 7 35 30 ALTER EGO VL DAYTONA 603D RMKR X'S AND O'S 086X BW: 72 lbs. ELCX POSTMASTER 208Y **ELCX CHARMING 836C** MAGS UPPER SAUNTER Lim-Flex (59) Cow DP / DB ELCX 41D LFF 2148534 10.27.16 **ELCX** Dotted 41D CFD BW WW YW MA CFM SC ST DOC RE MS \$MTI EPD 9 %Rank 75 2.2 85 62 50 99 45 22 60 11 13 30 22 45 0.63 65 -0.29 65 -0.02 50.65 5 75 DHVO DEUCE 132R GPFF BLAQUE RULON MAGS XYLOID AMY JO DHAN 20L BOHI RHONDA 314R EXLR NEW GENERATION 071M DAVIS ROSETTA 9514 S A V PIONEER 7301 SAV FINAL ANSWER 0035 S A V BLACKBIRD 5297 **APLI RUMOR 41Y** CLLL BLACK POWER 613W CARROUSELS PURE POWER **TUBB BENCH 999L** % Limousin (79) Cow DP / DB NXF 2169723 04.05.19 ELCX 41G **ELCX** Gina 41G CED BW ww YW MA YG MS \$MTI EPD 10 %Rank 60 2.1 80 60 65 23 35 13 40 14 65 0.8 75 -0.46 -0.24 43.13 90 70 6 50 11 60 65 50 TMCK DURHAM WHEAT 6030X **RIVERSTONE EXODUS ET** HSF YOUR FANTASY BW: 80 lbs. MAGS XYLOID **ELCX DOTTED 41D** APLI RUMOR 41Y

P.E. 5.01.19 to 8.20.19 to ELCX Campfire 508C (LFM 2095839) (P/HB 50%)

Here is a female that has been a favorite of ours. She is sound structured, soggy made and clean through her front one third. ELCX Charming 836C is a homozygous polled and double black daughter of ELCX Postmaster 208Y. She ranks in the top 25% of the breed for yearling weight. This female's dam is MAGS Upper Saunter, an LH Rodemaster 338R daughter. The structural integrity that this female possess will keep her in superb condition to produce some great ones up ahead.

This is a super stylish, high quality heifer calf. She is oriented to be a great producer one day. We love her lines, length of spine and her sound structure. ELCX Glory Girl 836G is a homozygous polled, double black daughter of VL Daytona 603D. If she's half the cow her mother is in the future, you'll want to be sure to get this one in your program!

P.E 5.14.19 to 8.15.19 to AGRI Chairman 1C (LFM 2092429) HP/B 75%)

This female is super unique and flashy in her design. We challenge you to find a female that has this look and cow power all in one package. She is packed full of rib shape, super attractive in her front one third and she tracks with great confidence. ELCX Dotted 41D is double black and double polled. She is a MAGS Xyloid daughter from an SAV Pioneer 7301 female. APLI Rumor 41Y.

ELCX Gina 41G is such an impressive heifer calf. She is a double black, double polled daughter of Riverstone Exodus ET. We really admire this calf from every angle. She profiles so well and is a show stopper among her contemporaries. She is great hipped, level in her spine and she does not disappoint when you get her on the move.

Lim-Flex (73) Cow HP / HB ELCX 436B LFF 2073409 11.03.14

ELCX	Bla	ICK	ber	ry	43	6B	ET				95	j 🗌	
CED EPD 11 %Rank 45	BW 1.8 75	WW 75 5	YW 108 20	MA 25 30	CEM 6 55	SC 1.1 25	ST 12 40	DOC 16 10	CW 16 70	RE 0.98 10	YG -0.49 20	MS -0.16 80	\$MTI 50.71 60
DHVO DI LFL UPPE	EUCE Am Ma Er Cr	Y JO I GS US	DHAN Sda C 090 X	1 20L HOI	CE	U		QUA BLA GPF AUT HA I LH I	AIL RU CK CA F AM O DO LADY	MAST	MONA AN 15) GENE	2G ERAL 1	122R
Lim-Flex	. ,			/ DH 43	-	ELO	CX 4	36G	Nž	XM 21	69722 95	04.	12.19
CED EPD 11 %Rank 50	BW 2.3 90	WW 77 10	YW 112 25	MA 22 55	CEM 7 35	SC 1.29 20	ST 11 55	DOC 13 40	CW 23 60	RE 0.98 15	YG -0.45 25	MS -0.15 85	\$MTI 51.46 65
ELCX BUI						AUT DHV	'O P /O I	SILAN OEM DEUC ER CI	273Y E 132			BW: 7	'8 lbs.

Lim-Flex (62) Cow DP / HB CMIL 411B LFF 2068314 03.15.14 MCC Rosetta 411B CW MS \$MTI RF YG 2.1 73 10 107 25 22 60 28 25 0.84 25 -0338 -0.02 54.46 55 35 1.3 13 %Rank 75 85 40 TC ABERDEEN 759 C R A BEXTOR 872 5205 608 **EBFL YPSILANTI 420Y** TC BLACKBIRD 4034 MAGS RAMADA **TNUH BLUE PRINT 245H** MAGS MANDA DHVO DEUCE 132R GPFF BLAQUE RULON MAGS XANTHOPSIAS AMY JO DHAN 20L BOHI RHONDA 314R EXLR NEW GENERATION 071M DAVIS ROSETTA 9514 Lim-Flex (68) Cow DP / HB ELCX 411G LFF 2169721 04.10.19 **ELCX** Good Girl 411G \$MTI 2.3 65 -0.34 -0.05 50.78 10 65 15 20 25 50 0.68 %Rank 90 50 60 45 80 40 50 65 DHVO DEUCE 132R MAGS XYLOID BOHI RHONDA 314R BW: 72 lbs. EBFL YPSILANTI 420Y MCC ROSETTA 411B MAGS XANTHOPSIAS

P.E 5.14.19 to 8.15.19 to AGRI Chairman 1C (LFM 2092429) HP/B 75%)

ELCX BlackBerry 436B ET is a DHVO Deuce 132R daughter that deserves your full attention come sale day. She has an impressive set of numbers that will impress you even more. Her milk EPD ranks in the top 10% of the breed and her weaning weight and marbling EPDs rank in the top 15%. She is particularly fresh in her appearance and will make one cattleman ecstatic to have her in their pasture. She is from a MAGS USDA Choice daughter, LFL Upper Crust 0090X. She is homozygous black and homozygous polled.

This heifer calf is beautifully structured and unique in her design. She is flashy on the profile and great through her front one third. ELCX Gloriana 436G is an ELCX Bullet Proof 438B ET daughter. Her weaning weight ranks in the top 10% of the breed. She is homozygous polled and double black.

P.E 5.14.19 to 8.15.19 to AGRI Chairman 1C (LFM 2092429) HP/B 75%)

Elite genetics are generations back in this cow. She is a daughter of EBFL Ypsilanti 420Y and from a DHVO Deuce 132R female, MAGS Xanthopsias. We admire how cool fronted this one is and she ties in so neatly out of the top of her shoulder. She is super intriguing on the move and can sure strike a pose. This female is heterozygous polled.

ELCX Good Girl 411G is a daughter of MAGS Xyloid. This calf is smooth made, great on her feet and legs and flexible on the move. We are so excited to watch this one in the future. She's got all the pieces to be a great one and make consistent, functional cattle one day. She is homozygous black and double polled.



Dam of Lot 95, LFL Upper Crust 0090X

JWBT 453D

HP / HB

Lim-Flex (56) Cow

ELCX AALIYAH 453 A

CFD BW WW RE YG MS \$MTI EPD 11 %Rank 50 1.4 70 64 55 0.87 0.71 60 -0.37 40 -0.02 51.53 9 16 80 75 65 80 85 60 MAGS WIGGLER WULFS TITUS 2149T WLR GAME OF THRONES MAGS SNICKERS WLR URSULA 499U DR J ANALYST M250 MAGS PHANTOMS PRIZE CALO BRICKYARD 902W SCHILLING'S TALLADEGA ELCX AALIYAH 453 A EXG E839 1407 M175 LS EXAR NEW DESIGN 2997 MAGS SKYLINE MAGS MAJOR XPOSE 172M Lim-Flex (56) Steer DP / DB JWBT 453F LFM 2139205 01.15.18 Diesel 453 MS EPD 11 %Rank 50 1.2 60 10 65 0.52 -0.26 75 0.09 52.51 56 90 12 19 50 75 90 MAGS XYLOID **ELCX COVER UP 553C ET** SBLX ZANE

CALO BRICKYARD 902W

MAGS SKYLINE

LFF 2096025 01.03.16

\$MTI

BW: 70 lbs.

P.E 4.24.19 to 8.20.19 to VL Daytona 603D

JWBT Cally 453D is a WLR Game of Thrones daughter. She is from a CALO Brickyard daughter, ELCX Aaliyah 453D. This brood cow is the real deal if you're serious about finding a female to build your program around. There are so many things we could say about this female, but you'll understand when you see her on sale day. She ties together phenotype and performance in such an attractive package.

JWBT Diesel 453F is masculine in his build, attractive on the profile and great on his feet and legs. He is out of our ELCX Cover Up 553C ET bull. This bull calf is one that we are confident will perform so well in any program in the future.



29

2	Lim-Flex (62) Cow		3	ELO	CX 3	41A	Ll	FF 205	51933		01.13	
ß	ELCX Alexa	J4IA							98			
5	CED BW WW EPD 10 1.4 54 %Rank 60 65 85	YW MA 83 24 85 40	CEM 6 55	SC 0.75 65	ST 10 65	DOC 13 30	CW 17 65	RE 0.58 75	YG -0.34 50	MS -0.03 60	\$MTI 48.12 75	
	MAGS XYLOID	DEUCE 132H HONDA 314				AMY EXL	' JO D R NEV	PȟAN № GEN	JERAT)71M	(]]
- ALCON	BR MID Auto sherri 227s Slf jez/					TWI BR R Sog	N VA OYAI F SPE	L LASS	RECIS 7036-1 K 247B	9		1 1 1 1
1	Lim-Flex (75) Cow	HP / HI	3	ELO	CX 3	DVF 41G		YAL D FF 216	REAM 89729		02.19	i
2.1	ELCX Ginny	341G	a.						98	A		1
	CED BW WW EPD 11 1.2 59 %Rank 50 60 80	YW MA 87 20 90 75	CEM 6 60	SC 0.82 65	ST 12 40	DOC 15 20	CW 18 75	RE 0.69 65	YG -0.42 30	MS -0.23 95	\$MTI 42.88 >95	
ALC: NO	VL DAYTONA 603D ELCX ALEXA 341A		RN M	AGS X	k's a Kylc	ND C		6X]	BW: 6	5 lbs.	
			AU	103	HEF	IKI 22	15					

P.E. 5.01.19 to 8.20.19 to ELCX Campfire 508C (LFM 2095839) (P/HB 50%)

Here is another MAGS Xyloid daughter. ELCX Alexa 341A is homozygous black and homozygous polled. Her dam, AUTO Sherri 227S is a BR Midland daughter. Where we really admire this female is from a functionality standpoint. She's sound structured, easy fleshing, big bodied and is attractive from every angle.

This heifer calf has the look, femininity and body to be a phenomenal female in the future. ELCX Ginny 341G is homozygous black and homozygous polled. She is a daughter of VL Daytona 603D.



	Lim-Flex (50) Cow HP / HB PBRS 340A LFF 2038277 02.28.13
2	PBRS Amy 340A 99
ļ	CED BW VW YW MA CEM SC ST DOC CW RE YG MS \$MTI EPD 15 -0.5 62 99 25 9 - 12 10 36 0.36 -0.11 0.06 51.84 %Ramk 5 20 50 45 30 10 - 40 65 10 95 95 40 50
	MAGS THE GENERAL AUTO CARMINDA 656S AUTO CARMINDA 656S AUTO CARMINDA 872P
	J BAR 7 ON TIME 6537 BUFORD ESSA 9022 J BAR 7 ESSA'S AUDREY 338 J BAR 7 MS EXT PRINCESS 187 J BAR 7 MS EXT ESSA 115J
	Lim-Flex (55) Bull DP / HB ELCX 340G LFM 2169724 04.15.19
No. of Lot of Lo	CED BW YW MA CEM SC ST DOC CW RE YG MS SMTI EPD 12 1.14 62 99 23 7 - 8 10 32 0.51 -0.21 0.07 53.18 %Ramk 35 60 65 60 45 35 - 85 75 30 90 85 40 50
No. of Lot of Lo	PBRS ADD IT UP 3120APBRS MILESTONE 137Y PBRS AMY 340APBRS MILESTONE 165Y BUFORD ESSA 9022BW: 76 lbs.
ł	

P.E 5.14.19 to 8.15.19 to AGRI Chairman 1C (LFM 2092429) HP/B 75%)

PBRS Amy 340A is quite the impressive MAGS Yip daughter. When we think of brood cow power, this is the female that is always on our radar. She is super in her lines, smooth bodied and great on her feet and legs. This one's maternal ability will keep in her in production for many years to come. She is homozygous black and homozygous polled. Her birthweight EPD ranks in the top 20% of the breed.

Here is a homozygous black and double polled son of PBRS Add It Up 3120A. ELCX Graded 340G is a bull calf that deserves your attention. We admire his build and the flexibility this calf has when you set him in motion. He is one that you'll want to invest in and have servicing your pastures one day.



If purchasing a bull is NOT an option for you at this time then the Edwards Family are offering a bull lease program. The agreement is at the end of the sale, you can pay 25% of your bid purchase price with a (minimum of \$800). This pays for a 90 day lease on the herd bull. After 90 days of using the bull if not returned to the the Edwards operation then you will be charged \$5 per day. If the bull looses more than 200 pounds while in your care, a \$1 per pound for each pound over 200 pounds will be added to your cost. It is the responsibility of the lessee for all transportation/ hauling of the bulls.

For further details, please feel	free to contact
Dexter Edwards	
Nicholas Edwards	
Randy Ratliff	615.330.2735

Morris



Bulls


Lim-	PD 11 1 64 100					3	EL	CX	11F	LF	M 217	70525						
ELI	CX	For	gel	tful	11	F						10()					
	CED	BW	ww	YW	MA	CEM	SC	ST	DOC	CW	RE	YG	MS	\$MTI				
EPD %Rank					26 15	6 60	-	6 >95	10 75	18 75	0.51 90	-0.27 70	-0.03 60	50.30 70				
AUTO) DI	RECT		E 107	D ET				MAC	S NIC ASPH	SKAR GHT A HALT 9 ECA 1	MBUS N	Н					
ELCX	C BLA	CK B	CX PO ETTY F EVA	111B					MAC SSTC MYT	S WI SAD Ty IN	NSTO IE 685 I FOC	N 4S	. 410					

This guy has long been a favorite of anyone that stops here at the farm. This bull combines genetic profile and a flawless phenotype into such a powerful and complete package. When you get this one on the move, you won't believe how flexible and comfortable he strides. ELCX Forgetful 11F is homozygous black and homozygous polled. He ranks in the top 15% for his milk EPD. He is sired by AUTO Direct Drive 107D. His dam, ELCX Black Betty 111B is an ELCX Postmaster 208Y daughter.

Lim-Flex (50) Bull	HP / HB	ELCX	757E L	FM 2140	0240 11	.04.17				
ELCX Earne	st 757E E	Τ			101					
CED BW WW EPD 13 0.2 75 %Rank 20 30 15	YW MA CEM 114 26 7 20 15 35	SCST0.7147520	DOCCW1724555	RE 0.97 - 15	YG MS -0.32 0.17 55 20	\$MTI 61.46 150				
TMCK ARCHITECT	TMCK HYDRAULIC 17Y S A V PIONEER 7301 TMCK ARCHITECT 031A HSF WALL OF FAME TMCK LA VEDA 909Y DHVO DEUCE 132R EXLR LA VEDA 1002P MAGS USDA CHOICE AUTO DOILAR GENERAL 122R									
LFL UPPER CRUST (U	HA LADY LH RODI TYCU 10	1079 EMASTEI		12210				

ELCX Earnest 757E ET is a homozygous black and homozygous polled son of TMCK Architect 031A. This guy will blow you away in terms of body mass and muscle expression, but where we really admire this bull is in his versatile number profile. He ranks in the top 15% of the breed for weaning weight and milk and in the top 20% for yearling weight and marbling. This bull is so big bodied and packed full of sheer power. His dam is a MAGS USDA Choice daughter, LFL Upper Crust 0090X.

Lim-Flex (56) Bull DP / DB ELCX 7E LFM 2141009 10.09.17 ELCX EIMO 7E 10.2



Here is a bull that is functional and complete in his design. He's more of a moderately framed bull, but he will sure impress you with his depth of body and rib shape. ELCX Elmo 7E is an HBRL Genesis 404B son out of the great WLR Counting Stars female. If you're looking for a great set of genetics to introduce to your herd, this is your guy. He is double black and double polled. Buy with confidence in this solid, masculine made bull come sale day!




PB Limousin (87) Bull DP / DB ELCX 866E NPM 2169713 12.18.17

ELCX	Ele	ctr	ic 8				10	3					
CED EPD 11 %Rank 45	BW 2.0 70	WW 69 20	YW 103 25	MA 25 15	CEM 7 30	SC 0.67 40	ST 6 95	DOC 14 40	CW 14 45	RE 0.97 80	YG -0.62 85	MS -0.33 30	\$MTI 43.90 25
TW FIRE I	N' IC MA LVI SUL	GS UF	PPER S CRET V		CAR LH I MAC LVLS KRV	ROU RODE GS SA S FAR S 4081 N NA	OLLAR SELS P MAST UNTEI MER 4 H SKAR	INA C ER 338 R G 13N	OLAD				

ELCX Eletric 886E is a son of TW Fire N' Ice. This bull is so capacious in his center body, comfortable in his structure and functional. If you're in the market for a bull that can pack the power into a calf crop, here's your guy. He is ranked in the top 15% of the breed for Milk. He is double black and double polled.



PB Limousin (100) Bull HP / DB ELCX 773E NPM 2154167 12.27.17 ELCX Extra 773E ET 10 /



This is a bull that is super difficult to part ways with. We love this one's design and build. He's powerfully muscled, deep bodied and just has that look of a great one. ELCX Extra 773E ET is such an impressive son of TMCK Durham Wheat 6030X. This bull is from the great WLR Tainted Love 746X female. He is homozygous polled and heterozygous black.





A Registerd Seedstock Supplier ... Built on Faith, Backed with Integrity. You'll want to study this bull and everything he has to offer and we are sure you won't be disappointed. ELCX Exact 022E is a MAGS Zodiac son that is double black and double polled. He ranks in the top 15% of the breed for yearling weight and the top 20% for weaning weight. His dam is SPRNG CRKS Kandy Kiss. This is one bull that can be versatile and functional in any herd he's put into. Don't miss your opportunity to introduce these elite genetics into your program.

Lim-Flex	(56) I	Bull	DP	/ Dł	3	ELO	CX (22E	LF	FM 21-	41008	10.	05.17
ELCX	Exa	ict	022	<u>'E</u>							10	<u>ז</u>	
CED EPD 12 %Rank 35	BW 0.7 45	WW 72 20	YW 119 15	MA 23 45	CEM 5 80	SC 0.57 90	ST 10 65	DOC 13 40	CW 42 10	RE 0.76 50	YG -0.26 75	MS -0.1 75	\$MTI 50.47 70
MAGS ZO SPRING C	DIAC Ma Rit Crks	IGS XA TO 6EI	ANTH M3 of Dy Kis	OUS 5 4L1 5 S		.AZO	N	MAC DHV BOH O C RITA WUI	GS ST /O DI II RH C EM A 4L1 LFS K	RAWB EUCE ONDA BLAZ OF 253 IOWA	132R 314R ON 854		SK

ELCX Exxed 233E is a MAGS Xyloid son that we have so much confidence in. He is from a MAGS Winston daughter, ELCX Poptart. This is a bull that will sire progeny with look, power and functionality. He is fault free in terms of his structure and you'll be even more impressed when you see him in motion. He is double black and double polled. There are endless opportunities with this guy in terms of the types of females he can be used on.

Lim-Flex (62) Bull				P / I	OB	ELO	CX 2	233E	LF	FM 214	41012	12.	05.17		
ELCX						10	6								
CED EPD 10 %Rank 65	BW 1.5 70	WW 58 85	YW 95 70	MA 24 30	CEM 5 80	SC 0.38 >95	ST 9 80	DOC 14 25	CW 26 45	RE 0.52 90	YG -0.24 80	MS 0.08 35	\$MTI 52.74 55		
MAGS XYI	DHVO DEUCE 132R MAGS XYLOID BOHI RHONDA 314R								GPFF BLAQUE RULON AMY JO DHAN 20L EXLR NEW GENERATION 071M DAVIS ROSETTA 9514						
ELCX POP	TAR	AGS W T FX BL			CA			BT C MAC EF S	CROSS SS ST MACI	SOVER RAWBI K DOV	2758N				



This is one that just gets better and better by the day. ELCX Fireman 298F is a TW Fire N' Ice son that is double polled and ranks in the top 10% of the breed for his milk EPD. We believe this one's best days are right around the corner. He's got all the pieces to be a great asset to any program. His dam is ELCX Savannah 298Z a daughter of MAGS Xyloid and from the great SBLX Unknown 104U female.

Lim-Flex (68) Bull	DP / Red on 900C	ELCX 298F LFM 2149	0391 04.02.18
	all 290f		
CED BW WW EPD 13 0.4 63 %Rank 20 35 60	YW MA CEM 98 27 8 60 10 20	SC ST DOC CW RE 0.9 10 17 20 0.74 - 55 65 5 70 55 -	YG MS \$MTI -0.41 -0.08 49.67 30 70 75
TW FIRE N' ICE MAGS UI MAGS XY ELCX SAVANNAH 293		AUTO DOLLAR G CARROUSELS PIN LH RODEMASTEI MAGS SAUNTER DHVO DEUCE 13 BOHI RHONDA 3 MYTTY IN FOCU MAGS MANUELA	IA COLADA R 338R 2R 514R S



Reference Sires



ELCX Benchwarmer 363B



ELCX Caesar 331C



ELCX Kings Landing 559D



PO Box 60097 Nashville, TN 37206

FIRST CLASS PRE-SORTED PAID Montezuma, Iowa Permit No. 30





Beulaville, NC

At our Sale Facility, 314 Willard Edwards Rd, Beulaville, NC 28518



A Registerd Seedstock Supplier ... Built on Faith, Backed with Integrity.